

contractor's handbook



WWW.YOUTUBE.COM/ATLASBUILDINGMATERIALS

LOOKING FOR ADVICE AND TUTORIALS? CHECK OUT OUR YOUTUBE CHANNEL!





SUBSCRIBE

... AND STAY TUNED!

contractor's handbook

FOREWORD

Dear Customers,

We hereby present you with the new edition of CONTRACTOR'S HANDBOOK. This time, we have updated contents and form:

- tables contain more extensive information about different products,
- we have prepared practical guidance concerning the requirements and rules for the application of the products for each product category,
- we present the essence of the innovative technologies implemented in our products.

As always, HANDBOOK contains new products:

- Geoflex Express rapid-set adhesive in the Geoflex "family",
- CERAMIC Grout a new cement-based product with excellent processing properties equalling the performance of resin grouts,
- UNI-GRUNT ULTRA a product which proves that it is still possible to make an innovation in field of primers.

Of course, that is not all:

- we recall the advantages of the ATLAS gel technology,
- we point out the advantages of the rapid set waterproofing ATLAS WODER EX-PRESS as well as ATLAS terrace profiles, including ATLAS 102 drip profile,
- we summarize the requirements for substrates and application technologies for the SMS, SAM and POSTAR screeds and floors. At this point, we draw attention to the quick setting of ATLAS products,
- we present the application of uncoupling mat ATLAS T-100 an ideal solution for difficult cases in refubrishment work,
- we have put together ATLAS thermal insulation systems with special emphasis on the gel adhesives (Hoter U2, U2B), which can be applied in a wide temperature range,
- we present wide range of ATLAS decorative renders and highlight the unique properties of silicone paint ATLAS SALTA N PLUS,
- we present the characteristics and properties of our supplementary products: cleaning, impregnating and care agents, for use on construction sites as well as for the subsequent maintenance of various surfaces,
- we present our line for building refubrishment, divided into five subsystems with complete sets for specific scopes of work,
- a new uses for ATLAS M-System 3G. 50 mm anchors and adjustable spacing between anchor and substrate, useful for installation of drywall in attics. In addition, this system is also applicable for installation of floor which will be useful for refubrishment and adaptation work.

We hope that the CONTRACTOR'S HANDBOOK with its new design will appeal to you and help you choose the right ATLAS products and system solutions in your daily work.

Mouriur Dest

Dr. Eng. Mariusz Garecki Director of Product Development and Training

CONTENTS

1 ADHESIVES, GROUTS, SILICONES

- 5 Adhesives for tiles
- 14 Grouts
- 16 Silicones

2 PRIMERS, SEALANTS AND ACCESSORIES

- 18 Primers and contact layers
- 20 Waterproofing and liquid foils
- 22 Bitumen, bituminous membrane
- 23 Accessories for waterproofing
- 24 Drip profiles for balconies and terraces

3 SCREEDS AND FLOORS

- 26 Technology of application of screeds and floors
- 29 Self-levelling screeds
- 30 Traditional floors and screeds
- 32 Uncoupling mats

4 CONSTRUCTION MORTARS

- 34 Masonry mortars
- 35 Plastering mortars
- 36 Repair mortars

5 FINISHING COATS AND PLASTERS, INTERIOR PAINTS

- 40 Finishing coats and plasters
- 42 Interior paints

6 THERMAL INSULATION SYSTEMS

- 44 System composition
- 46 Adhesive mortars
- 48 Primers for renders
- 49 Additives for dispersive products
- 50 Thin-coat façade renders
- 56 Decorative renders
- 58 Façade paints

CONTENTS

7 IMPREGNATING SEALERS, CLEANING AND MAINTENANCE

- 62 Cleaning agents
- 63 Impregnating sealers
- 64 Maintenance agents

8 RENOVATION SYSTEMS

- 66 Renovation renders
- 68 Injection agents

9 ATLAS M-SYSTEM 3G

10 ADDITIONAL INFORMATION

- 74 Classification of building products acc. to standards
- 75 Types of waterproofing
- 76 Explanation of selected designations
- 78 Units of measurement used in construction

1

Adhesives for tiles, grouts, silicones



ATLAS PLUS

		2%				
	PIUS 52 HYDRO WYDRO WYDRO WYDRO	PLUS				ATLAS
	ATLAS Plus S2 Hydro	ATLAS PLUS	ATLAS PLUS WHITE	ATLAS PLUS EXPRESS	ATLAS PLUS MEGA	ATLAS PLUS MEGA WHITE
PRODUCT	Highly deformable adhesive S2 with water- proofing function	Deformable adhesive S1	White deformable adhesive S1	Rapid-set deformable adhesive S1	Deformable adhesive S1 for large-size tiles	White deformable adhesive S1 for floor tiles
Reference document	PN-EN 12004+A1:2012 PN-EN 14891:2012			PN-EN 12004+A1:2012		
Package size (kg)	15	5; 10; 25	5;, 25	25	25	25
Type of packaging	foil	foil / alubag (5 kg)	foil / alubag (5 kg)	foil	foil	foil
		TECHN	CAL DATA			
Class	C2TE S2	C2TE S1	C2TE S1	C2FTE S1	C2E S1	C2E S1
Fibre-reinforced	+	+				
Double-fibre technology	+	+				
Adhesive strength (N/mm ²)	≥ 1.0	≥ 1.0	≥ 1.0	≥ 1.0	≥ 1.0	≥ 1.0
Bed thickness (mm)	2 - 10 / 5 - 10****	2 - 10	2 – 10	2 - 5	4 - 20	4 - 20
Application temperature (°C)	5 – 25	1 – 25	5 – 25	5 – 25	5 – 25	5 – 25
Pot life (h)	up to 2	approx. 4	approx. 4	up to 1	up to 4	up to 4
Open time (min)	> 30	> 30	> 30	> 30	> 30	> 30
Adjustability time (min)	10	10	10	10	10	10
Floor access / grouting (h)	24	24	24	4	24	24
Full load - foot traffic (days)	approx. 3	approx. 3	approx. 3	24 h (1 day)	approx. 3	approx. 3
Full load - vehicle traffic (days)	approx. 14	approx. 14	approx. 14	approx. 14	approx. 14	approx. 14
Full load with water in pool / tank (days)	approx. 14	approx. 14	approx. 14	approx. 14	approx. 14	approx. 14
Floor heating (days)	approx. 21	approx. 21	approx. 21	approx. 21	approx. 21	approx. 21
Shelf life (months)	12	15 / 24 alubag	12	12	12	12
		ТҮРЕ	OF TILES			
Wall tiles	+	+	+	+	+	+
Terracotta	+	+	+	+	+	+
Porcelain tiles	+	+	+	+	+	+
Glazed tiles	+	+	+	+	+	+
Natural stone	+**	+*	+	+**	+**	+
Clinker bricks	+	+	+	+	+	+
Stoneware	+	+	+	+	+	+
Ceramic mosaic	+	+	+	+	+	+
Glass mosaic	+**	+**	+**	+**	+**	+**
Glass, coloured, printed tiles etc.	+***	+***	+***	+***	+***	+***
Concrete / cement tiles	+	+	+	+	+	+
Composite panels	+	+	+	+	+	+

+

+

+

+

+

*if unsure about the application, please consult the ATLAS technical support ** carry out an application test

*** carry out an application test and check the instructions of the tile manufacturer

+

**** as waterproofing and adhesive in 1 work phase

Thermal and sound insulation panels

ATLAS PLUS S2 HYDRO

Highly deformable adhesive S2 with waterproofing function

APPLICATION IN 1 WORK PHASE – step by step



1. Application of the adhesive layer Wet the substrate with water. Rub a thin layer of adhesive into the substrate with the sharp edge of a trowel or a brush.



2. Installation of drip profiles, tapes and corners

Apply ATLAS Plus S2 Hydro with a notched trowel. Embed the tape and remove excess of adhesive. Install drip profiles in accordance with the instructions in the Technical Data Sheet for drip profiles.




3. Application of the waterproofing layer Apply the adhesive with a notched trowel, size 10 and smoothen the surface.



4. Placing the tiles

Apply adhesive on a tile – first in a thin layer on entire bottom side of the tile, then with a 6 mm notched trowel. Place the tiles wet on wet.





2 in 1: adhesive and waterproofing in one go * application in 1 work phase facilitates installation of terrace profiles and sealing tapes



no risk of water seeping under the tile waterproof under pressure of 15 m water column



very high deformability resistance to vibrations and thermal shock



bridging of cracks up to 0.75 mm



for all tile sizes even over 5m²

 í O'H

for all substrates even for the critical ones: old ceramic tiles, composite panels, OSB, timber, plywood

ATLAS GEOFLEX

GEL TECHNOLOGY	ATLAS BUTTPA BUTTPA BUTTPA	CEOPELEX CEOPELEX	REDREX WITTE	NEW!
PRODUCT -	ATLAS Ultra geoflex	ATLAS GEOFLEX	ATLAS GEOFLEX WHITE	ATLAS GEOFLEX EXPRESS
FRODUCT	Deformable gel adhesive S1	Highly flexible gel adhesive	Highly flexible gel adhesive	Rapid-set highly flexible gel adhesive
Reference document	PN-EN 1200)4+A1:2012	·
Package size (kg)	5; 25	5; 25	5; 25	25
Type of packaging	foil / alubag (5 kg)	foil / alubag (5 kg)	foil / alubag (5 kg)	foil
		TECHNICAL DATA		
Class	C2TE S1	C2TE	C2TE	C2FT
Adhesive strength (N/mm ²)	≥ 1.0	≥ 1.0	≥ 1.0	\geq 1.0 (\geq 0.5 already after 3 h)
Bed thickness (mm)	2 – 15	2 – 15	2 – 15	2 – 15
Application temperature (°C)	5 – 35	5 – 35	5 – 35	5 – 35
Pot life (h)	approx. 4	approx. 4	approx. 4	45 min. for 0.24 l/kg 75 min. for 0.30 l/kg
Open time (min)	> 30	> 30	> 30	> 20
Adjustability time (min)	20	20	20	10
Floor access / grouting (h)	12	12	12	2
Full load - foot traffic (days)	approx. 3	approx. 3	approx. 3	2 - 6 h
Full load - vehicle traffic (days)	approx. 14	approx. 14	approx. 14	24 h
Full load with water in pool / tank (days)	approx. 14	not applicable	not applicable	not applicable
Floor heating (days)	approx. 14	approx. 14	approx. 14	approx. 7
Shelf life (months)	12 / 24 (alubag)	12 / 24 (alubag)	12 / 24 (alubag)	12
		TYPE OF TILES		
Wall tiles	+	+	+	+
Terracotta	+	+	+	+
Porcelain tiles	+	+	+	+
Glazed tiles	+	use ATLAS ULTRA GEOFLEX	use ATLAS ULTRA GEOFLEX	use ATLAS ULTRA GEOFLEX
Natural stone	+**	+**	+	+**
Clinker bricks	+	+	+	+
Stoneware	+	+	+	+
Ceramic mosaic	+	+	+	+
Glass mosaic	+**	+**	+***	+**
Glass, coloured, printed tiles etc.	+***	+***	+***	+***
Concrete / cement tiles	+	+	+	+
Composite panels	+	use ATLAS ULTRA GEOFLEX	use ATLAS ULTRA GEOFLEX	use ATLAS ULTRA GEOFLEX
Thermal and sound insulation panels	+	use ATLAS ULTRA GEOFLEX	use ATLAS ULTRA GEOFLEX	use ATLAS ULTRA GEOFLEX

ATLAS GEOFLEX EXPRESS

rapid-set highly flexible gel adhesive



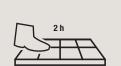
ATLAS GEOFLEX EXPRESS

ACCELERATES RENOVATION, REPAIR AND FINISHING WORKS:

TILES CAN BE WALKED ON AND GROUTED JUST AFTER 2 HOURS

ATLAS Geoflex Express is an advanced adhesive with a very rapid increase in adhesion in the first 2 hours after application.

ATLAS Geoflex Express is designed on a basis of the silicate gel technology which ensures ability to bind a large amount of water. That makes work a lot easier, even under difficult conditions. As a spreadable adhesive it distributes perfectly, even under large-size tiles. Moreover, it has very high adhesion even on the most difficult substrates.



walk on after 2 hours

2 mm / 15 mm



for floating and tiling thin and thick layers



grouting after 2 h

perfect spread

under the tile

wide range of mixing ratio consistency adjusted to needs

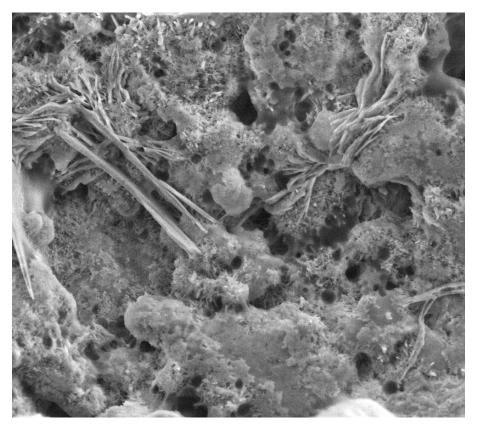


zero slip even with large tiles

tiles do not sink into the adhesive

GEL TECHNOLOGY

Geoflex adhesives



SILICATE GEL TECHNOLOGY IS BASED ON THE USE OF MIN-ERAL SORBENTS

These minerals easily bind water in their multilayer structure, creating a silicate gel with a foamy, light consistency.

The adhesive **spreads perfectly**,

strands do not break, and application is easy, regardless of the size of the trowel. Product perfectly sticks to the tools and does not slip on vertical surfaces. The adhesive is stable and tiles do not sink into the mortar.

That means, it can be used for laying tiles from top to bottem without support. As a spreadable adhesive it distributes perfectly under tiles, even under large tiles.

Secure application



very high adhesion



for application at high temperatures from +5°C up to +35°C

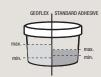


perfect spread under the tile



zero slip even with large tiles

Convenient work



wide range of mixing ratio consistency adjusted to needs



grouting just after 12h / 2h*

_	ካጌ
/	′ 11
=/	
-/	

ideal consistency easy to apply



long adjustability time

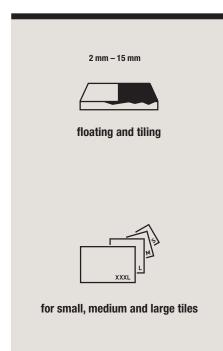




Wide range of mix ratio required for preparing the adhesive not only reduces the risk of over-watering, but also makes it possible to adapt consistency to the needs of relevant application as well as the preferences of user.

The water retained in the structure of the adhesive ensures **full hydration of the cement**, regardless of the type of the tiles and under almost any conditions ($5 \div 35^{\circ}$ C). Owing to the high water retention, gel adhesive ensures perfect adhesion to so-called critical substrates. These ranges and properties are unattainable for traditional adhesive cement mortars.

Versatility



THE FASTEST AMONG THE BEST



ADHESIVES FOR TILES







PRODUCT	ATLAS ELASTYK	ATLAS OK!	ATLAS ELASTIFIED ADHESIVE Mortar	ATLAS ATUT				
	Highly flexible adhesive	Elastified adhesive	General-use adhesive	Standard adhesive				
Reference document		PN-EN 12004+A1:2012						
Package size (kg)	25	5; 25	5; 10; 25	25				
Type of packaging	paper	foil	paper	paper				
TECHNICAL DATA								
Class	C2TE	C1TE	C1TE	C1T				
Fibre-reinforced	+	+						
Double-fibre technology		+						
Adhesive strength (N/mm ²)	≥ 1.0	≥ 0.5	≥ 0.5	≥ 0.5				
Bed thickness (mm)	2 – 10	2 – 10	2 - 10	2-10				
Application temperature (°C)	5 – 25	5 - 30	5 – 25	5 - 25				
Pot life (h)	up to 4	up to 4	up to 4	4				
Open time (min)	> 30	> 30	> 30	> 20				
Adjustability time (min)	10	10	10	10				
Floor access / grouting (h)	24	24 / 12	24	24				
Full load - foot traffic (days)	approx. 3	approx. 3	approx. 3	approx. 3				
Full load - vehicle traffic (days)	approx. 14	not applicable	not applicable	not applicable				
Floor heating (days)	approx. 14	not applicable	not applicable	not applicable				
Shelf life (months)	12	12	12	12				
, i i i i i i i i i i i i i i i i i i i		TILE TYPES						
Wall tiles	+	+	+	+				
Terracotta	+	+	+	+				
Porcelain tiles	+	+	+	+				
Natural stone	+**	+**	+**	+**				
Clinker bricks	+	+	+	+				
Stoneware	+							
Ceramic mosaic	+	+	+	+				
Glass mosaic	+**							
Glass, coloured, printed tiles etc.	+***							
Concrete / cement tiles	+	+	+					

2%

ATLAS

42929

^{*}if unsure about the application, please consult the ATLAS technical support ** carry out an application test *** carry out an application test and check the instructions of the tile manufacturer

COVERAGE OF ADHESIVES FOR TILES

WALL APPLICATION EXAMPLARY COVERAGE FOR 1 m ² :		C1 Adhesives	C2 Adhesives	C2S2 Adhesives	
	Tile size (cm)	Notch size (mm)		Coverage (kg/m²)	
mosaic tiles	2x2	4	1.7	1.3	1.5
	10x10	4	1.7	1.3	1.5
	30x30	6	2.2	2.0	2.0
	30x60	8	2.9	2.5	2.6
standard tiles	40x40	8	3.4	2.5	2.6
50x50 60x40	8	2.9 OK! adhesive only	2.5	2.6	
	60x40	8	2.9 OK! adhesive only	2.5	2.6
	60x60	10	not applicable	3.0	3.2
	23x90	10	not applicable	3.0	2.6
slab tiles	23x150	10	not applicable	3.0	2.6
	23x180	10	not applicable	3.0	2.6
	100x100	combined method*	not applicable	approx. 4.5	4.6
slim / large format	120x120	combined method*	not applicable	approx. 4.5	4.6
	120x240	combined method*	not applicable	approx. 4.5	4.6
quartz sinters for	300x100	combined method*	not applicable	approx. 4.5	4.6
façades	324x162	combined method*	not applicable	approx. 4.5	4.6

EXAMPLARY COVERAGE FOR 1 m ² :		C1 ADHESIVES	C2 Adhesives	C2S2 Adhesives	
	Tile size (cm)	Notch size (mm)		Coverage (kg/m²)	
mosaic tiles	2x2	4	1.7	1.3	1.5
	10x10	6	2.2	2.0	2.0
	30x30	8	2.9	2.5	2.6
	30x60	10	2.9	3.0	3.2
standard tiles	40x40	10	2.9	3.0	3.2
-	50x50	10	3.4 OK! adhesive only	3.0	3.2
	60x40	10	3.4 OK! adhesive only	3.0	3.2
	60x60	12	not applicable	approx. 4.6	4.0
	23x90	- 12 – trowel	not applicable	approx. 4.6	4.6
slab tiles	23x150	with semicircular - notches	not applicable	approx. 4.6	4.6
	23x180	- HOLCHES	not applicable	approx. 4.6	4.6
	100x100	10 trouvel	not applicable	approx. 4.6	4.6
slim / large format	120x120	with semicircular	not applicable	approx. 4.6	4.6
	120x240	- 1000105	not applicable	approx. 4.6	4.6
		12 – trowel 120x120 with semicircular notches			

COVERAGE OF GROUTS

EXAMPLARY COVERAGE

SIZE OF TILE	WIDTH OF JOINT	DEPTH OF JOINT	COVERAGE
0.02 m / 0.02 m	0.002 m / 2.0 mm	0.002 m / 2.0 mm	approx. 0.65 kg/m²
0.10 m / 0.10 m	0.003 m / 3.0 mm	0.0075 m / 7.5 mm	approx. 0.75 kg/m ²
0.30 m / 0.30 m	0.004 m / 4.0 mm	0.0075 m / 7.5 mm	approx. 0.35 kg/m ²
0.30 m / 0.60 m	0.005 m / 5.0 mm	0.0075 m / 7.5 mm	approx. 0.30 kg/m ²
0.50 m / 0.50 m	0.005 m / 5.0 mm	0.0075 m / 7.5 mm	approx. 0.25 kg/m ²
0.60 m / 0.60 m	0.005 m / 5.0 mm	0.0075 m / 7.5 mm	approx. 0.20 kg/m²

Mortar coverage depends on the width and depth of the joints and the size of the tiles.

For a given surface it can be calculated with the formula:

 $z = (a1 + a2)/(a1 \cdot a2) \cdot S \cdot b \cdot c \cdot g$

- z amount of grout required [kg]
- a1 and a2 width and length of the tiles [m]
- $\boldsymbol{S}-\text{surface}$ to be grouted $[\text{m}^2]$
- ${f b}-{
 m joint}\;{
 m depth}\;[{
 m m}]$

FLOOR APPLICATION

- $\boldsymbol{c}-\text{joint width [m]}$
- ${\boldsymbol{g}}-\text{density}$ of the ready grout [kg/m³], data see Technical Data Sheets

GROUTS

PRODUCT

Reference document Package size (kg)

NEW!			
Artilas Corramicizna			
ATLAS CERAMIC GROUT	ATLAS TIGHT GROUT	ATLAS DECORATIVE GROUT	ATLAS EPOXY GROUT
Fine-aggregate cement grout	Fine-aggregate cement grout	Decorative grout	Two-component grout
	PN-EN 13	888:2010	
2; 5	2; 5	2	2; 5

i uonugo oizo (ng)	-, -	2,0	-	_, -
Packaging	alubag	alubag	alubag	bucket
		GENERAL INFORMATION		
Class	CG 2 WA	CG 2 WA	CG 2 WA	RG
Number of colours	40	40	5	12
Mixture 1/2 + 1/2	-	-	-	+
Mixing water for 1 kg	0.24–0.27 l	0.28–0.29	0.22-0.24	not applicable
Joint width (mm)	1 – 20	1-7	1 – 15	1 – 10
Application temperature (°C)	5 – 35	5 – 25	5 – 35	5 – 25
Aluminum cement	not applicable	not applicable	+	not applicable
Portland cement	+	+	+	not applicable
Resistance to fungi		+	+	+
Water absorption	••••	••	••	• • • • •
Elasticity	+	+	+	-
Setting time (min)	5	5	5	3
Pot life	60 min	2 h	2 h	45 min
Initial cleaning	10-30 min	10-30 min	30 min	5 min
Final cleaning (h)	4-8	3	3	20 min
Foot traffic (h)	6-8	24	3	24
Full load (h)	24	24	24	24
Full chemical resistance	not applicable	not applicable	not applicable	7 days
Full mechanical resistance (h)	24	24	24	7 days
Final colour - obtained when the product is completely dry (days)	1	2 - 3	2-3	12 h
Absorption of water after 30 min (g)	≤ 2	≤ 2	≤ 2	not applicable
Absorption of water after 240 min (g)	≤ 5	≤ 5	≤ 5	≤ 0.1
Drinking water certificate of the PZH (Polish National Institute for Hygiene)		+	-	+
Radiation safety certificate	+	+	+	+

RESISTANCE TO MOISTURE

•••• maximum

• low

ATLAS CERAMIC GROUT

fine-aggregate cement grout



ATLAS CERAMIC GROUT

OUTSTANDING PERFORMANCE IN COMPARISON TO THE AVAILABLE CEMENT GROUTS

- **Stain-resistant**
- **Easily washable**
- **Resistant to scrubbing**

Durable and uniform colour

ATLAS CERAMIC GROUT contains polymer fibres for structural reinforcement and exceptional tightness. It can be scrubbed without damaging the grout. It is resistant to detergents and does not lose its properties even after repeated washing.

ATLAS CERAMIC GROUT is easy to apply, clean and profile. It is resistant to the efflorescence, cracks and micro-cracks, ensures uniform and durable colour.

ATLAS CERAMIC GROUT ensures convenient work for contractors and the satisfaction of the cladding users for many years.











40 colours

frost- and water-resistant

floor heating

interior and exterior use

application temperature from +5°C to +35°C

SILICONES





PRODUCT	ATLAS ELASTIC SANITARY SILICONE	ATLAS SILTON S
Reference document	PN-EN 15651-1:2013, PN-EN 156	51-2:2013, PN-EN 15651-3:2013
Package content	280 ml	280 ml
	TECHNICAL SPECIFICATION	
Curing system	acetoxy	acetoxy
Ambient and substrate temperature during works (°C)	5 – 40	5 - 40
Temperature resistance after curing (°C)	from -50 °C to +180 °C	from -50 °C to +180 °C
Consumption (m / depth 6 mm / 280 ml)	from 1.8 (width 25 mm) to 11 (width 4 mm)	from 1.8 (width 25 mm) to 11 (width 4 mm)
For jointing between two different types of material		+
Max. joint depth (mm)	14	14
Joint width (mm)	4 – 25	4 - 25
Pot life (min)	15	15
Foot traffic (h)	3	3
Full load (h)	24	24
Colour durability	increased	standard
Myco-protection	+	+
Colour range	38 + colourless	38 + colourless



Primers, sealants and accessories



PRIMERS AND CONTACT COATS

NEW!



PRODUCT	ATLAS UNI-GRUNT ULTRA	ATLAS UNI-GRUNT	ATLAS UNI-GRUNT PLUS	ATLAS GRUNTOWNIK	ATLAS OPTIGRUNT	ATLAS GRUNTOPLAST	ATLAS ULTRAGRUNT
PRODUCT	Deeply penetrating priming emulsion	Multi-surface primer	Fine-particled deep penetrating primer	Primer for paints and plasters	Universal priming emulsion	Contact coat for difficult substrates	Quick-drying primer for critical substrates
Package size (kg)	5	1; 5; 10	5	5	5	5	5; 15
	``		TECHNICAL SPI	CIFICATION		·	·
Density (g/cm ³)	1.0	1.0	1.0	1.0	1.0	1.5	1.5
Application tool	roller/brush/sprayer	roller/brush/sprayer	roller/brush/sprayer	roller/brush	roller/brush	roller/brush	roller/brush
Application and substrate temperature (°C)	5 – 30	5 – 30	5 – 35	5 – 25	5 – 25	5 – 30	5 – 35
Consumption (kg/m²)	0.10 (screeds) 0.04 (renders) 0.03 (substrates for painting)	0.05 – 0.20	0.05 - 0.20	0.05 – 0.20	0.05 - 0.20	0.3	0.3
Control pigment	yes			n	D		
Dilution	1:3 (screeds) 1:6 (renders) 1:8 (substrates for painting)	ready to use 1:1 1:3	1:1 ready to use				
Drying time:	15 minutes / 2 hours*	15 minutes / 2 hours*	2 h	2 h	2 h	24 h	4-/24 h
			TYPE OF SI	JRFACE			
Solid and hollow brick, aerated concrete, silicate blocks	+	+			+	+	+
Cement, cement-lime and gypsum plasters, plasterboards	+	+		+	+	+	+
Old cement screeds	+	+	+			+	+
Anhydrite screeds	+	+	+			+	+
Concrete screeds	+	+	+			+**	+
Concrete formwork						+**	+
OSB						+**	+
Terrazzo						+**	+
Old ceramic tiles						+**	+
Plastic substrates							+
Steel substrates							+
Stable plastic flooring							+
Stable timber floors							+
Dados coated with solvent-based paints							+

* for the self-levelling screeds ATLAS SMS 15 or SMS 30 ** ATLAS ULTRAGRUNT

ATLAS UNI-GRUNT ULTRA

Deeply penetrating priming emulsion

Multi-purpose

- adjustable dilution rate depending on the type of substrate
- for screeds, finishing coats, plasters, paints and adhesives
- for walls, floors and ceilings
- for interior and exterior use

Ultra-high yield

one package of ATLAS UNI-GRUNT ULTRA is sufficient for priming:

- 50 m2 of a floor underneath self-levelling screeds (dilution 1:3)
- 115 m2 of plaster underneath top finish or ceramic tiles (dilution 1:6)
- 150 m2 of substrate for painting (dilution 1:8)

Control pigment

- allows to control the progress of the work, both when the primer is still wet and when it dries out
- pigment does not impair the coating with paints

Quick-drying

- 15 min under plasters, hollow silicate bricks, aerated concrete blocks
- 2 h under screeds and floors

Strengthens the substrate

- penetrates the substrate, binds residual dust particles
- reduces absorbency





guarantees safety



control pigment



wide range of use





effective substrate saturation



highest content of polymeric dispersion



low consumption up to 150m² per 5 kg unit

WATERPROOFING AND LIQUID FOILS





			A CONTRACTOR OF A CONTRACTOR OFTA CONTRACTOR O	And the second	
	ATLAS WODER DUO EXPRESS	ATLAS WODER DUO	ATLAS WODER E	ATLAS WODER W	ATLAS WODER S
PRODUCT	Rapid set two-component waterproofing	Elastic two-component waterproofing	Quick-drying liquid foil	Liquid foil	Watertight cement mortar
Reference document	PN-EN 14891:2012	ITB-KOT-2018/0383 ed. 1 PN-EN 14891:2012	ITB-KOT-2018/0491 ed.1	ITB-KOT-2018/0492 ed. 1	ITB-KOT-2018/0490 ed. 1
Package size (kg)	24	16; 32	2; 5; 15	4,5; 10	25
		TECHNICAL DATA	·	<u>.</u>	
Min./max. coat thickness (mm)	2/2	2/3	1/3	1/3	1/3
Open time (min)	30	30	30	30	30
Pot life (min)	45	60	whole shell	f-life period	120
Application of the second coat (h)	all works in 1 cycle	3	1	3	3
Application of finishing coats (h)	3	12	4	24	24
Resistance to pressurised water (m of water column)	15	70	apply ATLAS	WODER DUO	50
Resistance to water with negative pressure (m of water column)	not resistant	50	not resistant	not resistant	not resistant
Loading with pressurised water (days)	not applicable	7	not resistant	not resistant	7
Resistance to water treatment agents, including chlorine	not resistant	resistant	not resistant	not resistant	not resistant
Chemical resistance – environment category XA2 (coating resistant to municipal sewage, slurry and aggressive groundwater	not resistant	resistant	not resistant	not resistant	not resistant
Crack bridging up to min. (mm)	0.75	1.0	0.8	-	-
		AREAS OF APPLICATION			
Interior	+	+	+	+	+
Exterior	+	+	+		+
	ł	APPLICATION CONDITIONS			
Foundations, basement walls	+	+			+
Underfloor/wall heating		+	+	+	+
Water tanks, pools		+			+
Terraces, balconies	+	+	* +		+
		TYPE OF SUBSTRATE			
Cement and concrete screeds, lime-cement plaster, concrete, aerated concrete, silicate	+	+	+	+	+
Anhydrite screeds, gypsum renders			+	+	
Drywall and OSB boards		+	+	+	
Galvanised metal sheet		+	+		
	1	TYPE OF WATERPROOFING			
Light	+	+	+	+	+
Medium	+	+	+		+
Heavy		+			+

*ATLAS WODER E - for balconies only


CAUTION!

ATLAS WODER DUO can be used as surface protection for concrete and reinforced concrete structures

ATLAS WODER DUO EXPRESS

Rapid set two-component waterproofing

TECHNOLOGICAL BREAK BETWEEN WATERPROOFING AND TILING



STEP BY STEP

1. Prepare the substrate* - it should be strong, stable and clean

Prepare tape and corners. Mix the product – remember, it has 45 min pot life. Before product application, moisten the substrate with water – it should be matt-wet.



2.

Embed the tapes and corners HYDROBAND 3G in WODER DUO EXPRESS.

* detailed information on substrate preparation is given in technical documentation



3.

Apply a thin layer of WODER DUO EXPRESS and rub it with a steel trowel into the substrate.



YPRESS

111

4.

Apply a second layer and distribute it with a 6 mm notched trowel "wet on wet". Smoothen the mass with the edge of a trowel.



application in one phase "wet-on-wet"-technique



4 x higher adhesion after 24 hours (in comparison to standard waterproofing)



tiling just after 3 hours



frost-resistant



quickly rainproof just after 2 hours



high elasticity briges cracks up to 0.75 mm



secure application at low temperatures (from + 3°C)



UV-resistant


BITUMEN MASS, BITUMINOUS MEMBRANE



ATLAS SMB SELF-ADHESIVE BITUMINOUS MEMBRANE

- vapour barrier $S_d = 488 \text{ m}$
- waterproofing for terraces, balconies, foundations, basements, underground garages, halls, warehouses
- excellent bonding
- easy and quick installation
- in contrast to torch-on roofing felt, no torch required
- retains its flexibility properties even at -20°C
- SBS-modified
- types of substrates: concrete, cement screeds, galvanised metal sheet, extruded polystyrene panels, styrofoam





ATLAS GENERAL-PURPOSE BITUMEN MASS BITUMINOUS MASS FOR FOUNDATIONS

- for priming of mineral substrates prior to the actual waterproofing, e.g. for the ATLAS SMB bituminous membrane
- for lightweight damp proofing e.g. of foundations
- solvent-free
- application with brush

COVERAGE OF WATERPROOFING AND LIQUID FOILS

PRODUCT	TYPE OF WATERPROOFING	COAT THICKNESS (mm)	COVERAGE (kg/m2)
ATLAS WODER W	light	1.0	1.0
ATLAS WODER E	light	1.0	1.0
AILAS WODEN L	medium	2.0	2.0
	light	1.5	2.0
ATLAS WODER S	medium	2.0	3.0
	heavy	3.0	4.5
	light	2.0	3.0
ATLAS WODER DUO	medium	2.5	3.7
	heavy	3.0	4.5
ATLAS WODER DUO EXPRESS	light, medium	2.0	2.4

ACCESSORIES

for waterproofing



ATLAS HYDROBAND 3G

- high tensile strength
- high resistance to aggressive environments
- UV-resistant
- resistant to pressurized water
- for balconies and terraces



SEALING TAPES, CORNERS AND RINGS

- waterproofing of corners and expansion joints
- highly elastic
- for bathrooms, kitchens and cellars



ATLAS BUTYL TAPE

- self-adhesive sealing tape
- high tensile strength
- self-adhesive layer with an easily removable protection
- perfectly sticks to ATLAS WODER damp proofing, terrace profiles and window frames made of PVC, aluminium or timber

ALUMNIUM DRIP PROFILES

for balconies and terraces

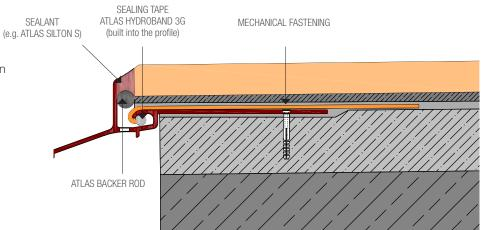
ATLAS DRIP PROFILES HAVE A COMPLETE PROTECTION AGAINST HARMFUL ENVIRONMENTAL AND WEATHER CONDITIONS

COMPLETE PROTECTION AGAINST CORROSION

- 1. pickling of the aluminium profile
- 2. application of a chromium passivation layer
- 3. application of a top-quality polyester powder coating, cured at 190°C

GUARANTEED RESISTANCE to corrosion caused by:

- alkaline environment (high pH of the mortars and coatings in which they are embedded)
- adverse weather conditions (thermal stress, precipitations)
- UV radiation



BALCONY EDGE FINISHED WITH ATLAS 102 PROFILE



ATLAS 102

Profile recommended for balcony and terrace drainage with embedded ATLAS HYDROBAND 3G tape:

- ensures easy and tight installation of the sealing tape ATLAS HYDROBAND
 3G and its connection with the waterproofing under the tiles
- has a shaped threshold and an integrated backer rod which ensures free expansion and contraction of cladding.



ATLAS 50

Standard profile recommended for balcony drainage



ATLAS 100

Profile recommended for balcony and terrace drainage




ATLAS 150

Profile recommended for balcony and terrace drainage with the optional installation of gutters



Screeds and floors



TECHNOLOGY FOR APPLICATION OF SCREEDS AND FLOORS

SUBSTRATE PREPARATION

Bonded screeds

Substrate must be stable, clean and have sufficient bearing capacity.

Cavities or defects in the substrate must be repaired, e.g. with mortar ATLAS ZW 330, ATLAS TEN-10 OR ATLAS MONT-ER T-5, in accordance with the instructions of Technical Data Sheets.

Before application of pourable screeds (e.g. ATLAS SMS 30, ATLAS SAM 500) repaired, dry and dust-free substrate must be carefully primed:

- substrates with increased absorbency: ATLAS UNI-GRUNT, ATLAS UNI-GRUNT PLUS or ATLAS UNI-GRUNT ULTRA,
- non-absorbent substrates: ATLAS ULTRAGRUNT.

If anhydrite screeds are poured onto cement substrates, the priming must be carried out very carefully (in two layers), because otherwise it can lead to delamination between cement substrate and anhydrite screed and blistering of the screed.

In case of traditional cement floors (e.g. ATLAS POSTAR 20, ATLAS POSTAR 80), surface must be coated with a contact coat (e.g. ATLAS ADHER S) by firmly rubbing it into the substrate, before the actual mortar layer is applied. Apply screed with the wet-on-wet method.

Screeds on a separation layer and floating screeds

Install a separation layer made of plastic foil, paraffin paper etc.

The separation layer should be laid tightly, without creases, with no mortar penetrating underneath and partially up the walls (over the expansion joint strips), at least up to the planned level of the screed.

For anhydrite screeds, due to the spreadability of material, planned work sections must be separated from each other and sealed.

TIPS FOR APPLICATION OF TRADITIONAL FLOORS

Smooth surface of the floor

In order to obtain even screed or floor, we recommend **to use screed rails.** The rails position should correspond to the planned thickness of floor or screed and the thickness should be greater than the minimum required for the given structural system (bonded screed, separation layer, floating screed).

In order to thicken the material and to distribute it more **precisely**, vibrate it with a screeding level or tamp it with a trowel until water appears on the top (so-called sweating effect).



SWEATING EFFECT

MAINTENANCE OF CEMENT FLOORS OR SCREEDS

Freshly laid screeds or floors must be protected from:

- drying too quickly,
- direct sunlight,
- low air humidity,
- draughts.

In order to ensure favourable setting conditions for the mortar, sprinkle the surface with water or cover it with foil. Appropriate care is necessary to obtain optimal product parameters. The drying time of the screed or floor depends on the coat thickness, temperature and humidity.

Screed can serve as a final floor, if it has the required abrasion resistance. Abrasion resistance class must be chosen depending on the conditions of use.

APPLICATION OF SELF-LEVELLING ANHYDRYTE AND CEMENT SCREEDS

Self-levelling floor screeds can be applied

- manually
- mechanically.

Comparison of the manual and mechanical method* of application of ATLAS self-levelling screeds within 1 hour:

	Layer thickness (mm)	Coverage (kg/m2)	Surface covered for manual application (m ²)	Surface covered for mechanical application (m ²)
SAM 100	3.0	60	10	70
SAM 200	5.0	100	6	42
SAM 500	5.0	90	7	47
SMS 15	1.5	25	24	168
SMS 30	3.0	50	12	84
POSTAR 100	5.0	100	6	42

Adjustment of a plastering unit for mechanical application

For mechanical application of self-levelling screeds you can use typical plastering units used for application of gypsum plasters. For application of a thin coat of self-levelling masses ATLAS SAM 100, ATLAS SMS 15 or ATLAS SMS 30 on max. 100 m2, it is not necessary to retool the machine – a standard pump and a smaller hose diameter will ensure sufficient capacity. You only have to:

 disconnect the compressor and render spray gun – the material is compressed with the pump and poured directly through the hose onto the floor.

In all other cases as well as for laying anhydrite screeds with a thickness of \geq 5 cm, the machine has to be modified as follows:

- exchange the render pump with a capacity of 25 litres/min for a pump with a capacity of 35 litres,
- replace the hose with a 35 mm diameter hose.

The larger pump and thicker hose will ensure an optimal capacity of the machine.

Determination of the correct consistency

- 1. pour the ready mixture onto an even and non-absorbent substrate (e.g. construction foil) from a 1I container**
- 2. measure the diameter of mortar puddle
- 3. the self-levelling screed has suitable consistency, when the puddle of mortar reaches the required diameter





Type of screed	Diameter of 1 litre of mortar (cm)
Anhydrite screeds	45-50
Cement screeds	50-55

Surface levelling and deaerating of the screed are achieved with:

- spiked rollers for thin layers and small screed surfaces
- dapple bars made of light materials (e.g. copper or aluminium tubes).

FINISHING WORK

brated electronic or carbide meters.

ing coat.

The time when finishing works can be started depends on the

type of screed, its humidity as well as the ambient conditions.

Flooring works can start quicker on fast-setting products such

as ATLAS SAM 500, ATLAS SMS 15, ATLAS SMS 30, ATLAS POSTAR 20 and ATLAS POSTAR 80. Caution! Always check the

moisture content of screed right before application of the follow-

The substrate moisture can be measured with high-quality cali-

EXPANSION JOINTS

Screeds must be separated from the walls and other elements (e.g. pillars) with an expansion joint made of elastic material, such as polystyrene, polyurethane foam or ready ATLAS EX-PANSION JOINT PROFILES.

In case of cement screeds:

- the size of the work sections inside rooms should not exceed 36 m², and the sides of the sections should not be longer than 6 m,
- outdoors, sections should be determined individually
- the side ratio should not exceed 2:1
- In case of anhydrite screeds:
- expansion joints are necessary, when the floor surface of the room exceeds 50 m² and the diagonal is longer than 10 m,
- the side ratio should not exceed 2:1

Expansions joints have to be made also at thresholds and around load-bearing pillars. Existing structural expansion joints should be transferred onto the screed or floor layer.

NOTE: For bonded screeds, the expansion joints in the substrate must always be transferred onto the screed.

APPROXIMATE TIME, AFTER WHICH FINISHING WORKS CAN BE STARTED ON BONDED SCREEDS (APPLIED AT 20°C AND 55% HUMIDITY):

		TIME (DAYS)			
	Screed		Type of flo	or flooring	
Product	thickness (cm)	Ceramic tiles *	Parquet **	Carpet **	Laminate flooring **
ATLAS SAM 100	0.5-3.0	7	21	14	7
ATLAS SAM 200	2.5-4.0	21		21	14
ATLAS SAIVI 200	4.0-6.0	21		21	21
ATLAS SAM 500	2.0-4.0	14		21	14
ATLAS SAIVI 500	4.0-6.0	21		21	21
ATLAS SMS 15	0.1-0.5	8 h	1	12 h	12 h
ATLAS SIVIS TS	0.5-1.5	8 h	1	1	1
	0.3-0.5	18 h	1	1	1
ATLAS SMS 30	0.5-1.0	2	4	4	4
ATLAS SIVIS 30	1.0-2.0	3	5	5	5
	2.0-3.0	4	6	6	6
ATLAS POSTAR 20	1.0-3.0	2		14	14
AILAS PUSTAR 20	3.0-5.0	2		14	14
ATLAS POSTAR 60	1.0-4.0	1	3	3	3
AILAS PUSIAK 60	4.0-7.0	2	14	14	14
	1.0-3.0	1	7	7	4
ATLAS POSTAR 80	3.0-5.0	1	7	7	7

* required substrate moisture content - 4% ** required substrate moisture content - 2%

SCREED MOISTURE CHECK

SELF-LEVELLING SCREEDS

	C BANDO	ATLAS SAM 200		eres of the second seco	BIG SING SO
	ATLAS SAM 100	ATLAS SAM 200	ATLAS SAM 500	ATLAS SMS 15	ATLAS SMS 30
PRODUCT	Rapid-set, self-levelling floor screed	Self-levelling screed	Rapid-set, self-levelling floor screed	Rapid-set, self-levelling compound	Rapid-set, self-levelling floor screed
Type of screed		ANHYDRITE		CEN	1ENT
Reference document			PN-EN 13813:2003		
Classification	CA-C35-F6	CA-C16-F5	CA-C20-F4	CT-C25-F7	CT-C30-F7
Package size			25 kg		
Type of packaging	foil	foil	paper bag	foil	foil
		TECHNICAL DATA			
Self-levelling	+	+	+	+	+
Layer thickness (mm)	5 - 30	25 - 60	20-60	1 – 15	3 - 30
Mixing ratio (water/dry mix) (I/25 kg)	5.0 - 5.5	4.25 - 4.75	5.0 - 5.25	5.0 - 5.25	5.0 - 5.5
Consumption (kg/1 cm thick/m ²)	20	20	18	16.6	16.5
Compressive strength (N/mm ²)	≥ 35	≥16	≥ 20	≥ 25	≥ 30
Flexural strength (N/mm²)	≥ 6	≥5	≥ 4	≥ 7	≥7
Linear shrinkage (%)	< 0.03	< 0.03	< 0.05	< 0.06	< 0.06
Use of the screed – foot traffic (h)	6	48	6	4	4
Placing the tiles	14 – 21 days	21 – 28 days	21 – 28 days	8 h*	18 h*
Installation of parquet	21 – 28 days			24 h*	24 h*
Laying panels or carpet	21 – 28 days	21 – 28 days	21 – 28 days	12 h*	24 h*
Turn on floor heating (days)	7	28	7		
Manual application	+	+	+	+	+
Mechanical application (mixing pump)	+	+	+	+	+
		TYPE OF SCREED			
Bonded	+	+	+	+	+
On a separation layer		+	+		
Floating		+	+		
With floor heating		+	+		
		FUNCTION IN THE FLOOR ST	RUCTURE		
Filling compound	+			+	+
		AREAS OF APPLICATI	ON		
Interior – dry	+	+	+	+	+
Exterior – wet				+	+


* The time depending on the thickness of the screeds is given in the table on page 30

TRADITIONAL FLOORS AND SCREEDS

		POSTAR 20	PUENA 40			
PRODUCT	ATLAS POSTAR 10 Traditional cement floor	ATLAS POSTAR 20 Quick-drying cement screed	ATLAS POSTAR 40 Cement floor	ATLAS POSTAR 60 Express cement-based floor	ATLAS POSTAR 80 Fast-setting cement floor	ATLAS POSTAR 100 Self-levelling cement floor
Reference document	AT-15-9621/2016	AT-15-8432/2016	PN-EN 13 AT-15-6972/2016	3813:2003 PN-EN 13813:2003	AT-15-8462/2016	AT-15-6971/2016
Classification	CT-C25-F5-A15	CT-C20-F4	CT-C30-F6-A22	CT-C30-F5-A12	CT-C40-F7-A12	CT-C50-F7-A15
Package size	01-020-10-410	01-020-14		5 kg	01-040-17-412	01-030-17-413
Type of packaging				er bag		
Type of packaging		ТЕСИЛ	IICAL DATA	- bay		
Self-levelling		TECHN				+
Layer thickness (mm)	10 - 100	10 - 80	10 - 80	10 - 100	10 - 80	10 - 80
Mixing ratio (water/dry mix) (l/25 kg)	2.25 - 3.0	1.75 - 2.75	2.0 - 3.75	1.75 - 2.75	2.0	3.25 - 3.75
Consumption (kg/1 cm thick/m ²)	2.23 - 3.0	20	2.0 - 3.73	20	2.0	20
Compressive strength (N/mm ²)	≥ 25	≥ 20	≥ 30	≥ 30	≥ 40	≥ 50
Flexural strength (N/mm ²)	≥ 23	≥ 20	≥ 6	≥ 5	≥ 40	≥ 30
Abrasion resistance acc. to Böhme	A15	2 7	A22	A12	A12	A15
Linear shrinkage (%)	< 0.06	< 0.06	< 0.08	< 0.06	< 0.06	< 0.06
Use of the screed – foot traffic (h)	24	24	24	6	3	24
	14	24	24	1	1	24
Placing the tiles (days) Installation of parquet (days)	21 - 28	2	21 - 28	3	7	21 - 20
	21 - 28	14		3	7	21 - 28
Laying panels or carpet (days)		14	21 - 28	3		
Application of an epoxy coat (days)	21 – 28	~	21 – 28	7	7	21 – 28
Turn on floor heating (days)		7	7		7	7
Manual application Mechanical application	+	+	+	+	+	+
(mixing pump)						+
		TYPE (OF SCREED			
Bonded	+	+	+	+	+	+
On a separation layer	+	+	+	+	+	+
Floating	+	+	+	+	+	+
With floor heating	+	+	+	+	+	+
		FUNCTION IN TH	E FLOOR STRUCTURE			
Final floor	+		+	+	+	+
		AREAS OF	APPLICATION			
Interior – dry	+	+	+	+	+	+
Interior – wet	+	+	+	+	+	+
Exterior	+	+	+		+	+

ATLAS POSTAR 60

Express cement-based floor



EXPRESS FLOOR 10-100 mm, RECOMMENDED FOR QUICK REPAIRS AND REPLACEMENT OF FLOORS

FOR SCREEDS:

- bonded to substrate
- on separation layer
- on underfloor heating systems (does not require plasticizers, transfers heat well).

Ideal for repairs and shaping slopes, for pressure layers on balconies and terraces, for levelling existing stairs and reprofiling driveway gradients.

Accelerates finishing work with floor coverings made of stone, timber, cork, engineered timber, carpet or PVC. Can serve as flooring.



foot traffic after 6 h



fixing of floorboards, panels and parquet just after 3 days

30 MPa



high compressive strength

levelling existing stairs



ensures a smooth surface



limits the risk of cracking



on underfloor heating systems




tiling just after 24 hours

UNCOUPLING MATS

UNCOUPLING MAT ATLAS T-100 MAKES IT POSSIBLE:

- to shift expansion joints on a floor to adjust them to the layout and size of the tiles,
- to install ceramic tiles and natural stone on substrates covered with cement paste or residues of old adhesives (e.g. after removing old tiles or PVC, parquet etc.)
- to lay homogeneous flooring on surfaces:
- with and without floor heating (with different thermal stress)
- with old flooring of different types and absorbency, without the necessity to completely or partially replace them.
- to accelerate renovation works by reducing the "wet" processes and the setting of the screeds



- 1. Old floor
- 2. Uncoupling mat ATLAS T-100
- 3. New floor covering





PERFORATION OF THE MAT:

- stops the mat from slipping out of place during the installation
- allows for distribution of warmth from the heating area (increase of the surface of warm tiles by a area of up to 70-80 cm).

COMPENSATION OF DEFORMATIONS



for transferring of expansion joints



areas with different thermal loads

$P_{}$	
P	

substrates with different absorbency



Construction mortars



MASONRY MORTARS

		ZAPRAHA HERRESSA REAL	ZIPARE HEILERSA HO TO THE	KB-15		
	PRODUCT	ATLAS MASONRY MORTAR	ATLAS Masonry Mortar M10	ATLAS KB-15	ATLAS Masonry Mortar For Clinker	ATLAS SILMUR
		Traditional masonry mortar	Traditional masonry mortar	Masonry mortar for aerated concrete	Masonry mortar with trass	Masonry mortars for silicate elements
	Reference document		1	PN-EN 998-2:2016-12	I	1
	Package size			25 kg		
	Type of packaging			paper bag		
			TECHNICAL	DATA		
	Type of mortar*	G	G	Т	G	Т
	Mixing ratio (water/dry mix) (l/25kg)	3 - 3.5	3 – 3.5	5.25 - 6.0	2.5 – 30 bricklaying 2.0 grouting	5.0 - 6.0
	Joint thickness (mm)	6 - 40	6 - 40	2 – 10	6 - 40	2 - 10
С	ompressive strength (N/mm²)	≥ 5.0	≥ 10.0	≥ 5.0	≥ 5.0	≥ 5,0 / ≥7,5 / ≥10,0 / ≥15,0
	Pot life (h)	4	4	4	3	4
	Colour	grey	grey	grey	beige, dark brown, grey, graphite grey, anthracite	grey or white
	Preparation and application temperature (°C)	5 - 30	5 – 30	5 – 30	5 – 30	5 - 30 0 - 30**
			COVERAGE OF A 25 KG BA	G/JOINT THICKNESS		
6	12 cm (1/2-brick)	0.63 m² (1 cm)	0.63 m ² (1 cm)	5. 2 m² (3 mm)	0.73 m ² (1 cm)	12.5 m² (2 mm)
WALL THICKNESS	18 cm			4. 2 m² (3 mm)	0.62 m ² (1.2 cm)	8.3 m ² (2 mm)
THICI	24 cm (1 brick)	0.25 m² (1 cm)	0.25 m² (1 cm)	3. 1 m² (3 mm)	not applicable	6.2 m ² (2 mm)
WALL	30 cm			2. 5 m² (3 mm)	not applicable	5.0 m ² (2 mm)
	36 cm			2.1 m² (3 mm)	not applicable	4.2 m ² (2 mm)
			TYPE OF WALL	MATERIAL		
	Ceramic brick	+	+		+	
	Clinker				+	
	Sand-lime brick	+	+			+
	Concrete	+	+			
	Aerated concrete	+	+	+		+***
			RECOMMEND	ED USE		
	Thick joints	+	+		+	
	Thin joints			+		+
	Grouting				+	

 * classification of masonry mortars acc. to standards – see p. 81

** applies to M15 mortars

*** does not apply to M15 mortars

PLASTERING MORTARS

		ATLAS TYPIX MASCYNOUY LEREL 3 3		
PRODUCT	ATLAS PLASTERING MIX	ATLAS LIGHT MACHINE-APPLIED PLASTER	ATLAS REKORD	
THODOUT	Traditional cement plaster cat.III	Lime-cement plaster cat. III	White cement top finish	
Reference document		PN-EN 998-1:2016-12		
Type of mortar*	GP	LW	OC	
Package size	25 kg	30 kg	25 kg	
Type of packaging		paper bag		
	TE	CHNICAL SPECIFICATION		
Mixing ratio - volume of water per packaging	3.25 – 4.0 l	6.0 - 7.8	7.0 – 8.0 l	
Coat thickness (mm)	6 – 30	5 – 30	1 – 10	
Pot life (h)	4	2	2	
Coverage (kg/1 m² /1 cm thickness)	20	14	15	
Mortar function	render	render	top finish	
Colour	grey	grey	white	
		APPLICATION METHOD		
Manual	+		+	
Mechanical	+**	+		
		REAS OF APPLICATION		
Interior	+	+	+	
Exterior	+		+***	
		TYPE OF SUBSTRATE		
Ceramic bricks	+	+		
Aerated concrete	+	+	+	
Silicate blocks	+	+	+	
Concrete	+	+	+	

 * classification of plastering mortars acc. to standard – see p. 81

** plastering mortar for mechanical application is manufactured on demand in packaging marked with the letter M

 *** only in a multi-layer rendering system, e.g. to achieve a uniform façade texture

SYSTEM FOR STRUCTURAL REPAIRS OF CONCRETE AND FERROCONCRETE

ATLAS Betoner S







PRODUCT:	ATLAS ADHER S	ATLAS FILER S	ATLAS ENDER S	
Reference document	PN-EN 1504-3:2006 PN-EN 1504-7:2007	$\ensuremath{PN-EN}$ 1504-3:2006 – fulfils the requirements for class R3		
Function of the mortar	Contact coat	Repair mortar	Finishing layer	
Package size		25 kg	·	
Type of packaging		paper bag		
	TECHNICAL DA	ΓΑ		
Mixing ratio (water/dry mix) (I/25 kg)	8.0 - 8.75	3.5 - 3.75	4.0 - 4.5	
Consumption of dry mix in kg/m ²	1,2	20/per 10 mm thickness	20/per 10 mm thickness	
Layer thickness (mm)	1,0	10-50	3-10	
Pot life (min)	120	60	60	
Open time (min)	15	10	15	
Preparation and application temperature (°C)	5 – 25	5 – 25	5 – 25	
Technological break between phases of work	N/A	Right after application of ATLAS ADHER S contact coat	24 hours after application of the ATLAS FILER S levelling layer	
Adhesion to concrete (N/mm ²)	≥ 1.5	≥ 1.5	≥ 1.5	
Foot traffic / use (h)	N/A	24	24	
Full load (days)	N/A	7	14	
Use	Protects concrete reinforcement against corrosion	Concrete and ferroconcrete structures: ceilings, posts, balconies, cantilevers, stairs, pillars, binding joists, construction beams		
Component of the system ATLAS BETONER S acc. to standard PN-EN 1504-7		1 2 3		

ATLAS BETONER S

system for structural repairs

STEP BY STEP



1a. Substrate preparation.

First step is to remove damaged cladding, plaster, insulation layers. The prepared substrate is concrete without loose particles, dust, oil stains or other contaminations. Clean reinforcement out of rust, scale or any other dirt, e.g. by sanding.



1b. Remove concrete leftovers from corroded rods to ensure that thickness of reprofiled lagging is at least 1,5 cm.

Cleaned substrate should be moistened with plenty of water and brought into wet-matt state.



2. Application of ATLAS ADHER S Reinforcement protection should be applied in

two coats. Apply mortar with a brush upon cleaned reinforcing rods. Leave to dry for 3 hours.

Contact coat application. Apply mortar on reinforcing rods (second coat) and on matt-wet substrate.



3a. Application of ATLAS FILER S

Spread the mortar on contact coat with "wet on wet" technology. If the contact coat dries, it should be applied once again.



3b.

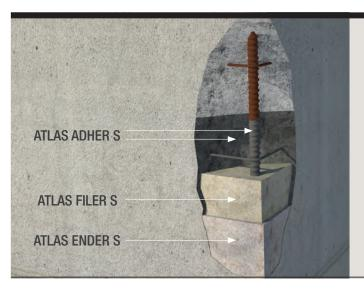
Press strongly the applied mortar against the substrate, especially in case of filling cavities. Next layer of ATLAS FILER S can be applied after 4 hours on moistened surface.



4. Application of ATLAS ENDER S

Finishing layer can be applied after 24 hours since the previous layers application. Substrate should be brought into wet-matt state.

Press strongly ATLAS ENDER S mortar against the substrate. Smoothen the surface with a steel float.



SET ATLAS BETONER S

System solution – for complex repairs of damaged concrete and ferroconcrete. It fulfils the requirements for class R3 acc. to the standard PN-EN 1504:3.

BETONER S enables to reconstruct the original shape of concrete and ferroconcrete elements.

It has a wide range of application and can be used to repair structural elements as well as to finish ceilings, terraces, balconies, beams, pillars, walls, stairs and floors.

REPAIR AND ASSEMBLY MORTARS

	ATLAS ZW 330	TEN-10		MONTER T-S			R T-15
	ATLAS ZW 330*	ATLAS TEN-10	N	ATLAS IONTER T-5		ATL/ MONTEF	
PRODUCT	Quick levelling mortar	Rapid-set cement mortar	Rapid s	et assembly	mortar	Rapid set a mort	
Reference document	PN-EN 998-1:2016-12 PN-EN 13813:2003 AT-15-9437/2015	PN-EN-13813:2003 AT-15-4411/2011 + Annex 1	ITB-ł	(OT-2017/0	185	AT-15-433	32/2016
Package size (kg)	25	25		5; 25		25	
Type of packaging	paper bag	paper bag	alub	ag / paper b	ag	paper	bag
		TECHNICAL DATA					
Mixing ratio - water/dry mix (l/kg)	0.17 – 0.22	0.12 - 0.15	a	ipprox. 0.25		0.12 -	0.13
Consumption	19 kg / m² / 10 mm thickness	20 kg / m²/10 mm thickness	1.8 kg per 1 dm ³ filling			2.0 kg per 1 dm ³ filling	
Pot life (min)	120	40	5			15	
Open time (min)	20	40		5		15	
Layer thickness min. / max. (mm)	3/30**	5/30		1/25***		20/5	50
Compressive strength (N/mm²)	≥ 20.0	≥ 40.0	after 1 h after 3 h after 6 h after 24 h after 28 days	without sand ≥ 10 ≥ 12 ≥ 15 ≥ 20	with the addition of sand ≥ 8 ≥ 10 ≥ 12 ≥ 16	after 6 h after 24 h after 28 days	≥ 25 ≥ 35 ≥ 70
				≥ 44	≥ 38		
Flexural strength (N/mm ²)	≥ 4.0	≥ 7.0		≥ 9	≥ 7.5	≥ 7.	5
Shear strength (N/mm ²)				≥ 10.5	≥ 9.5		
Fixing the tiles/top coat (h)	5 (5 mm thickness)	24		ot applicable		not appl	
Foot traffic / use (h)	8	3	n	ot applicable		0.5)
Temporary sealing of local water leaks	-	-		+		-	
		AREAS OF APPLICATIO	DN				
Interior and exterior walls	+	+		+			
Interior and exterior floors	+	+		+		+	
		TYPE OF APPLICATIO	N				
Repair of small local surfaces	+	+		+		+	
Repair of large floor surfaces	+	+					
Installation and anchoring of elements				+		+	
Sealing of local water leaks				+			
	TY	PE OF DAMAGE TO BE RE	PAIRED				
Cracks	+	+		+		+	
Deeper cavities	+	+		+		+	



ATLAS ELASTIC EMULSION

REFERENCE DOCUMENT AT-15-6708/2016

> PACKAGE SIZE 5 kg


RECOMMENDED USE

Component of the contact layer for floor screeds

PROPERTIES Improves the adhesion of bonded screeds

* the product can be used as a screed ** to obtain a thicker layer (from 31 to 60 mm), add quartz sand (aggregate size up to 2 mm) at a ratio of 1:4 by weight (quartz sand : dry mortar) *** for layer thickness of over 25 mm, mix MONTER T-5 with quartz sand at a ratio of 1:1

Finishing coats and plasters, interior paints



FINISHING COATS AND PLASTERS

		FINISHING	G COATS			PLASTERS	
		GLADŽ FINISZOWA	READY TO USE	READY TO USE	SULARIS 5 92 ±		ATLAS STONER 9 2 20
	GIPSAR UNI	PLUS GIPSAR	ATLAS GTA	ATLAS GIPS RAPID	ATLAS GIPS SOLARIS	ATLAS GIPS BONDER	ATLAS GIPS Stoner
PRODUCT	White polymer-rein- forced finishing coat	Finishing coat	Extra white finishing plaster	Ready-mixed poly- mer finishing coat	Gypsum plaster for manual application	Adhesive for plasterboards	Filling gypsum for tapeless jointing
Reference document	PN-EN 132	79-1:2009	PN-EN 15824:2017 PN-EN 13463:2008	PN-EN 15824:2010	PN-EN 13279-1:2009	PN-EN 14496:2007	PN-EN 13963:2014
Package size (kg)	5; 10; 20	20	18	5; 18; 28	25	25	10
Type of packaging	fo	l	oval bucket for rollers	bucket		paper bag	
			TECHNICAL DAT	A			
Binder	gypsum and polymer	gypsum and polymer	polymer	polymer	gypsum	gypsum	gypsum
Mixing ratio (water/dry mix) (l/kg)	0.39 - 0.40	0.35 – 0.45	ready-to-u	se product	approx. 0.60	approx. 0.50	approx. 0.50
Pot life (min)	90	60	whole shelf	-life period	30	45	60
Adhesion strength (N/mm ²)	≥ 0.5	≥ 0.5	≥ 0.3	≥ 0.3	≥ 0.3	≥ 0.06	≥ 0.25
Coverage (kg/m²)	1 / 1 mm thickness	0.8 / 1 mm thickness	1 / 1 mm thickness 0.5 / 1 m joint	1 / 1 mm thickness	0.85 / 1 mm thickness	2.5 - 5.0	0.5 / 1 m joint
Max. single coat thickness wall/ceiling (mm)	2/2	3/3	3/3	3/3	30/15	20/-	15/15
			APPLICATION				
Finishing coat	+	+	+	+			
Interior plaster					+		
Fixing of plasterboards						+	
Jointing of plasterboards			+				+
Fixing of small gypsum elements						+	+
Embedding of electrical installations					+	+	
Application with a roller			+				
Manual application	+	+	+	+	+	+	+
Mechanical application	+	+	+	+			
"Wet-on-wet" technique			+				
Dust-free wet processing			+				
Manual sanding	+	+	+	+			
Mechanical sanding		+	+	+			

ATLAS GTA

Extra white finishing plaster



Application with a roller

- oval bucket ideal for roller application
- easy, smooth and quick application without splashing
- convenient application, no ladder needed
- quick application on vast surfaces



Extra white, perfectly smooth

- very smooth surface with one move of the feather edge
- easy to smoothen
- no cracks, no blisters
- with special snow-white mineral fillers



Dust-free wet sanding

- for wet sanding
- no dust, time-saving



Jointing of plasterboards

- highly elastic, resistant to cracking



Easy sanding

can be sanded even after 30 daysfor places that are difficult to reach



Less dust during sanding – heavy, falling dust



easy sanding with dry and wet method

polymer-modified

highly elastic and resistant to cracking



two functions plastering and plasterboards jointing



excellent consistency for manual and mechanical application

wet-on-wet technique

next coat just after 2 h




INTERIOR PAINTS

	Tana e a	finds St.	Farta	Farta	
PRODUCT	ATLAS PROFARBA	ATLAS OPTIFARBA	ATLAS ECOFARBA	ATLAS BASE COAT PAINT	
Type of paint	latex	latex	acrylic	acrylic	
Package content 10 I					
· · · · · · · · · · · · · · · · · · ·		TECHNICAL SPECIFICATION			
Density (g/cm ³)	1.45	1.45	1.45	1.45	
Maximum coverage of 1 I (m ²)	14	14	14	8	
Maximum content of volatile organic compounds (<i>VOC</i>) (g/l)	29.9	29.9	29.9	29.9	
Abrasion resistance acc. to PN-EN 13300:2002	Class 2	Class 3	Class 4	-	
Water vapour diffusion equivalent air layer thickness S_d - (m) (after painting twice)	< 0.03	< 0.03	< 0.03	-	
Thixotropy	yes	no	no	no	
Application of the next coat (h)	2	2	3	2	



Thermal insulation systems



EXTERNAL WALL INSULATION

ETICS (External Thermal Insulation Composite System) is an external wall insulation system - a complete set of materials for thermal insulation with full and checked compatibility of all components, which ensures unchanged technical parameters and aesthetic for many years. ATLAS provides wide range of adhesives, renders and paints within one insulation system.

External wall insulation systems are composed of:

- adhesive for thermal insulation,
- thermal insulation material (EPS, XPS, mineral wool, phenol foam boards),
- mechanical fixings,
- base coat adhesive with reinforcing fibreglass mesh,
- primer and rendering coat.

Some parts of this system may differ, depending on specific job. System can have no reinforcing coat e.g. for application in garages or be covered with paint, ceramic tiles or decorative render.

While matching system elements, we should consider a few factors:

- investment, current operational costs and possible saving,
- technical parameters of building (external wall material, building shape, desired façade aesthetics),
- fire and sound protection requirements,
- workmanship thermal insulation should be carried out by experienced contractors and supervised by civil engineer.

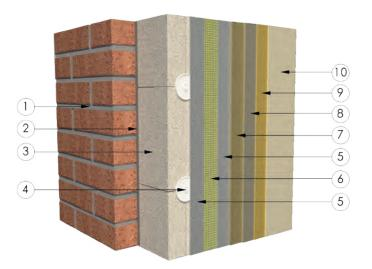
System completion

According to current regulations thermal insulation system is considered in its entirety as one construction product, therefore it must be applied with layers arrangement and with materials listed in the technical approval. It is unacceptable to use, so-called compilations or to use products from other systems or manufacturers, which are not accepted by the technical approval.

EXCHANGE OF ONE COMPONENT EXCLUDES SYSTEM FROM THE CATE-GORY OF BUILDING PRODUCTS* AND CAN LEAD TO THE NON-FULFILMENT OFREQUIRE¬MENTS CONNECTED TO:

- FIRE SAFETY
- FUNCTIONAL PROPERTIES
- AESTHETIC VALUES

ATLAS ETICS composition



- 1 wall
- 2 adhesive for thermal insulation
- 3 thermal insulation
- 4 mechanical fixings
- 5 adhesive for base coat
- 6 reinforcing fibreglass mesh
- 7 primer for render
- 8 render
- 9 primer for façade paint (optional)
- 10 façade paint

THERMAL INSULATION SYSTEMS

according to technical approvals and technical assessments

SYSTEM	ATLAS ETICS PLUS	ATLAS ETICS	ATLAS CERAMIK	ATLAS RENOTER	ATLAS ROKER	ATLAS ROKER G				
Reference document	ITB-KOT-2018/0584	AT-15-9090/2016	ITB-KOT-2018/0385	AT-15-8477/2016	AT-15-2930/2016	ITB-KOT-2018/0583				
	С.	THER	MAL INSULATION LAYER	·	~	•				
Styrofoam EPS	Styrofoam EPS • • •									
Mineral wool					•	•				
Lamella mineral wool					•	•				
Beveled lamella mineral wool						•				
		ADHESIVE MORTAR FOR	TAR FOR THERMAL INSULAT THERMAL INSULATIONS AN BASE COAT MORTAR	FIONS (●) ID BASE COAT(●●)						
STOPTER K-100	• • •									
STOPTER K-50		• •		• •	• •					
STOPTER K-20		• •	• •	• •						
HOTER U2	••									
HOTER U2-B	••									
HOTER S	•	•	•	•						
HOTER U		••	••	••						
ROKER U					••	••				
ROKER W					•	•				
	•	1	BASE COAT - MESH		1	r				
Single: ATLAS 150; ATLAS 165	•	•	•	•	•	•				
Double: ATLAS 150; ATLAS 165	•									
Double: ATLAS 150 + armoured mesh ATLAS 340	•									
	<u>.</u>	TOP COAT – THIN-COA	i T Render, Facade Paint, I	CERAMIC TILES	1	1				
Silicone render	•	•		•	•	•				
Silicone-silicate render	•	•		•	•	•				
Silicate render	•	•			•	•				
Acrylic render	•	•		•						
Mineral render	•	•		•	•	•				
Façade paint	•	•		٠	•	•				
Ceramic tiles			•							
		LIMITATIO	NS DUE TO BUILDING HEIG	HT						
Height up to (m)	25	25	25	25	no limitations	not applicable				
Application	Thermal insulation of any building type	Thermal insulation of any building type	Façades of particular operational requirements	Refubrishment of existing thermal insulation	Buildings of special fire resistance and acoustic requirements	Underground garages, passages under buildings				

ADHESIVE MORTARS

GEL TECHNOLOGY

	READY		-	-	4
	READY TO USE		ATLAS	ATLAS	ATLAS
	STOPPER E'IN 2	STOPTER K-50 	STOPTER K-20	HOTER U2-8	₩0TER U2
PRODUCT	ATLAS STOPTER K-100	ATLAS STOPTER K-50	ATLAS STOPTER K-20	ATLAS HOTER U2-B	ATLAS HOTER U2
Reference document (technical approval)	ITB-KOT-2018/0584	AT-15-9090/2016 AT- 15-2930/2016 AT-15- 8477/2016	AT-15-9090/2016 AT-15-8477/2016 ITB-K0T-2018/0385 ed. 1	ITB-KOT-2018/0584	ITB-KOT-2018/0584
Package size (kg)			25		
Fibre-reinforced	+	+	+		
		TECHNICAL SPECIFICA	TION		
Mixing ratio (water/dry mix) (l/25 kg)	not applicable	5.0 - 5.5	5.0 - 5.5	7.5 - 8.0	7.5 - 8.0
Pot life (h)	shelf life	4	4	4	4
Open time (min)	25	25	25	30	30
Adhesion to polystyrene (N/mm²)	≥ 0.08	≥ 0.1*	≥ 0.08	≥ 0.08	≥ 0.08
Adhesion to mineral wool (N/mm²)	not applicable	≥ 0.08	not applicable	not applicable	not applicable
Adhesion to concrete (N/mm²)	≥ 0.25	≥ 0.25	≥ 0.25	≥ 0.25	≥ 0.25
Consumption (kg/m²) – fixing of thermal insulation	not applicable	polystyrene 4.0 – 5.0 mineral wool 4.5 – 5.5	4.0 - 5.0	4.0 - 5.0	4.0-5.0
Consumption (kg/m²) – base coat	3.5 - 4.0	polystyrene 3.0 – 3.5 mineral wool 5.5 – 6.5	3.0 - 3.5	3.0 - 4.0	3.0 - 4.0
Application temperature (°C)	5 – 30	5 – 30	0 – 25	10 – 35	10 – 35
Colour of the reinforcement layer	white	white	grey	white	grey
Priming mass beneath rendering coat	not required	not required	required	not required	required
		USE IN THERMAL INSULATIO	N SYSTEM		
Fixing of thermal insulation		+	+	+	+
Fixing of thermal insulation and application ofbase coat	base coat only	+	+	+	+
		TYPE OF THERMAL INSU	LATION		
Expanded polystyrene EPS	+	+	+	+	+
Mineral wool		+			
		USE WITH THERMAL INSULAT	ON SYSTEM		
ATLAS ETICS		+	+		
ATLAS ETICS PLUS	+			+	+
ATLAS ROKER		+			

	HOTER S		
ATLAS HOTER U	ATLAS HOTER S	ATLAS ROKER W	ATLAS ROKER U
AT-15-9090/2016 AT-15-8477/2016 ITB-KOT- 2018/0385 ed. 1	AT-15-9090/2016 AT-15-8477/2016 ITB-KOT- 2018/0584 ed. 1 ITB-KOT-2018/0385 ed. 1		930/2016 9018/0583
	25		
	SPECIFIC	ATIONS	
5.0 - 5.5	5.0 – 5.5	5.5 - 6.0	5.5 - 6.0
4	3	2	2
25	25	30	30
≥ 0.08	≥ 0.08	not applicable	not applicable
not applicable	not applicable	≥ 0.08	≥ 0.08
≥ 0.25	≥ 0.25	≥ 0.25	≥ 0.25
4.0 - 5.0	4.0 - 5.0	4.5 - 5.0	4.5 - 5.5
3.0 - 3.5	not applicable	not applicable	5.5 - 6.5
5-30	5 - 30	5 - 30	5 – 30
grey/white	not applicable	not required	grey
required	not required	not required	required
	USE IN THERMAL INS	SULATION SYSTEM	<u>.</u>
+	+	+	+
+			+
	TYPE OF THERMA	AL INSULATION	1
+	+		
		+	+
	USE WITH THERMAL IN	SULATION SYSTEM	1
+	+		
	+		
		+	+

RENDERING PRIMERS



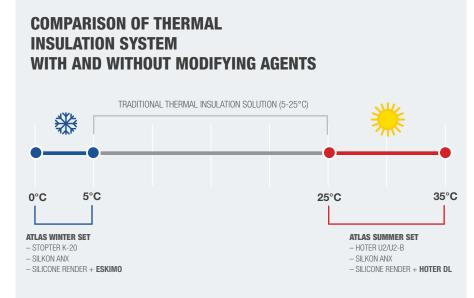
STLKATASI



	a et		
PRODUCT	ATLAS CERPLAST	ATLAS SILKON ANX	ATLAS SILKAT ASX
REFERENCE DOCUMENT	AT-15-9090/2016, A	T-15-2930/2016, AT-15-9784/2016, AT-15-8477/20	16, AT-15-7314/2016
	USE REGARDI	NG THE TYPE OF RENDER	
Silicone		+	
Silicone – silicate		+	
Silicate			+
Acrylic	+		
Mineral	+		
Mosaic	+		
	TECHNI	CAL SPECIFICATION	
Density (g/cm³)	1.5	1.5	1.5
Rendering (h)	4 - 6	4 - 6	4 - 6
Application temperature (°C)	5 – 30	5 – 30	5 – 30
Consumption (kg/m²)	0.3	0.3	0.3
	USE WITH THEF	IMAL INSULATION SYSTEM	
ATLAS/AVAL ETICS	+	+	+
ATLAS ETICS PLUS	+	+	+
ATLAS/AVAL ROKER	+	+	+
ATLAS ROKER G	+	+	+
ATLAS RENOTER	+	+	+

MODIFYING AGENTS FOR DISPERSIVE PRODUCTS

PRODUCT	ATLAS ESKIMO	ATLAS HOTER DL
Reference document	Additives are not classified as building products	and therefore do not require technical approvals
Recommended use	Accelerates drying of dispersive renders and paints, including mosaic renders	Summer additive for dispersive renders extending their open time
Properties	When added to renders or façade paints, enables their application at temperature close to 0°C.	Allows application of dispersion renders at temperature from +25°C up to +35°C. Does not change strength parametres and other properties of renders.



Standard thermal insulation systems can be installed only at temperatures from 5 to 25°C.

In order to meet the expectations of the contractors, ATLAS offers additives for dispersive products (renders and paints), that make possible to apply them at lower or higher temperature:

- 0-5°C: ATLAS Eskimo
- 25-35°C: ATLAS Hoter DL

standard

	DISPERSIVE RENDERS					MINERAL RENDERS		
	READY	RASE	REALS	REALS	REASE			
	Silvanin S S TO P	ATLAS/AVAL	ATLAS			29×1 29×1 29×1		
PRODUCT	ATLAS/AVAL SILICONE RENDER	ACRYLIC-SILICONE RENDER	SILICONE-SILICATE RENDER	ATLAS SILICONE RENDER	ATLAS/AVAL ACRYLIC RENDER	ATLAS CERMIT ND Atlas cermit nd for painting		
Type of render	SILICO	NE	SILICONE - SILICATE	SILICATE	ACRYLIC	MINERAL		
Reference document	AT-15-9090/2016 AT-15-2930/2016 AT-15-8477/2016 ITB-K0T-2018/0584 ed. 1	T-15-2930/2016 AT-15-9090/2016, T-15-8477/2016 AT-15-9784/2016		AT-15-9090/2016 AT-15-2930/2016 AT-15-8477/2016 ITB-KOT-2018/0584 ed. 1		AT-15-9090/2016 AT-15-2930/2016 AT- 15-8477/2016 AT-15-9784/2016 AT-15-7314/2016 ITB-K0T-2018/0584 ed. 1		
Package size (kg)				25				
			OPERATIONAL D	ATA				
Binder	styrene-acrylic and silicone resin with addition of siloxanes	styrene-acrylic and silicone resin	styrene-acrylic resin; silicone resin; potassium silicate	styrene-acrylic resin; potassium silicate	styrene-acrylic resin	cement, lime		
Priming mass	ATLAS SILKON ANX	ATLAS CERPLAST AVAL KT 16	ATLAS SILKON ANX	ATLAS SILKAT ASX	ATLAS CERPLAST AVAL KT 16	ATLAS CERPLAST		
Texture	spotted	spotted	spotted	spotted	spotted	spotted		
Colour range	400 + 80 intense colours	400	400	264	400	1 (white)		
Aggregate size (mm):	1.5 2.0	1.5	1.5 2.0	1.5	1.5	1.5 2.0		
Coverage (kg/m ²)	2,5/N-15 3/N-20	2,5/N-15	2,5/N-15 3/N-20	2,5/N-15	2,5/N-15	2,5/N-15 2,8/N-20		
Pot life (h)			whole shelf life			1.5		
			METHOD OF APPLIC	ATION	,,			
Manual	+	+	+	+	+	+		
Mechanical	+	+	+	+	+	-		
			TECHNICAL SPECIFIC					
Water vapour permeability V (g/m²/24 h)	medium $15 < V2 \le 150$	medium $15 < V2 \le 150$	high V1 > 150	high V1>150	medium $15 < V2 \le 150$	not applicable		
Water permeability W (kg/m ² h ^{0,5})	low W3 < 0,1	medium 0,1 < W2 < 0,5	medium 0,1 < W2 < 0,5	medium 0,1 < W2 < 0,5	medium 0,1 < W2 < 0,5	≤1ml/cm² after 48 h		
S _d (m)	0.14 - 1.4	0.14 - 1.4	< 0.14	< 0.14	0.14 - 1.4	< 0.14		
Resistance to biological corrosion	+	+	+	+	+	+		
Resistance to biological corrosion after washing, tested acc. to standard PN-EN 15458	+	+	+	+	+	+		
Maximum impact resistance* / maximum resilience (J)	140	120	120	Class I	Class III	Class I		
Maximum hail impact resistance** (m/s)	30 ***	22						
рН	8	8	9	9.5	8	12		

* the results of the impact resistance tests for the individual systems are available in AT/KOT at www.atlas.com.pl under the tab SYSTEMS
 ** tested in a base coat containing the mesh ATLAS 150 + ATLAS 340
 *** the value given is the capacity limit of the measuring device

decorative

	DISPERSIVE RENDERS					MINERAL RENDERS		
			DEKOM			REASE ATLAS	EEBUIT BAM	
PRODUCT			ATLAS DEKO M			ATLAS CERMIT N-100	ATLAS CERMIT BA-M	ATLAS CERMIT WN
Type of render	TMO	TM1	TM3 MOSAIC	TM5	TM6	FOR TEMPLATES	MINE	ΕΛΙ
Reference document			AT-15-9090/2016			AT-15-9090/2016	AT-15-9090/2016 AT-15-2930/2016 AT-15-8477/2016 ITB-K0T- 2018/0584	AT-15-9090/2016 AT-15-2930/2016 ITB-K0T- 2018/0584
Package size (kg)			15; 25				25	
				OPERATIONAL	DATA			
Binder			acrylic resin			styrene-acrylic and silicone resin	cemer	t, lime
Priming mass		ATLA	S CERPLAST/AVAL K	T 16		ATLAS CERPLAST/ AVAL KT 16	ATLAS CERPLAST/AVAL KT 16	ATLAS CERPLAST AVAL KT 16
Texture	standard mosaic	fine mosaic	standard mosaic	stone effect	sandstone effect	spotted / sandstone	concrete effect	timber effect (application with silicone templates)
Number of colours	unlimited	120	20	13	unlimited - 6 recommended	400	1	1 (white)
Aggregate size (mm):	2	0.8	2	1.2	0.5	1	1.5	1
Consumption (kg/m²)	3 – 5.5	1.5 – 2.5	3 – 5.5	2.4 - 4.3	1.5 – 2.5	2	< 3	2.5 - 3.0
Pot life (h)			whole	shelf life			3	1
			M	ETHOD OF APPL	ICATION			
Manual	+	+	+	+	+	+	+	+
Mechanical	-	-	-	+	+	+	-	-
				SPECIFICATIO	ONS			
Water vapour permeability V (g/m²/24 h)			medium 15 < V2 ≤ 150			medium 15 < V2 ≤ 150	not applicable	medium 15 < V2 ≤ 150 (with ATLAS BEJCA impregnating sealer)
Water permeability W (kgm ² h ^{0,5})		medium 0,1 < W2 < 0,5				medium 0,1 < W2 < 0,5		\leq 1 ml/cm ² after 48 h
S _d (m)		0.14 - 1.4				0.14 - 1.4	0.14 - 1.4	0.14 - 1.4
Resistance to biological corrosion		+				+	+	+
Resistance to biological corrosion after washing, tested acc. to standard PN-EN 15458			+			+	+	+
рН			8			8	12	12

standard – USE

	DISPERSION RENDERS					MINERAL RENDERS	
	READY TO USE	READY TO USE	READY TO USE	READY TO USE	READY TO USE		
	The subsection of the section of the	TILAS					
Trade name:	ATLAS/AVAL Silicone Render	ATLAS/AVAL Acrylic- Silicone render	ATLAS SILICONE- Silicate render	ATLAS Silicate render	ATLAS Acrylic Render	ATLAS CERMIT ND ATLAS CERMIT ND FOR PAINTING	
Type of render	SILICONE	ACRYLIC-SILICONE	SILICONE - SILICATE	SILICATE	ACRYLIC	MINERAL	
		l	TYPE OF	INSULATION	L		
EPS	+	+	+	+	+	+	
Mineral wool	+	-	+	+	-	+	
			TYPE 0	F BUILDING			
Residential housing	••••	••••	• • • •	•••	••••	• • •	
Public access and commercial	••••	••••	• • • •	•••	•••	• • •	
Industrial	••••	•••	• • • •	••	••	• • •	
Farm and livestock buildings	••••	••	• • • •	••••	••	• • • •	
Infrastructure	• • • • •	••••	••••	••	••••	• •	
Heritage buildings		-	• •		-	• • • •	
Interior application	+	+	+	+	+	-	
			LO	CATION			
City, urban and industrial areas	••••	••••	•••	•••	•••	• • •	
Rural and agricultural areas	••••	•••	•••	•••	•	• • •	
Wetlands, areas near water reservoirs		• • •	• • •	• • • •	•		
Forest areas		• • •	• • •	••••	•	• • • •	
	USE WITH THERMAL INSULATION SYSTEM						
ATLAS/AVAL ETICS	+	+	+	+	+	+	
ATLAS ETICS PLUS	+	-	+	+	+	+	
ATLAS ROKER G	+	-	+	+	-	+	
ATLAS/AVAL ROKER	+	-	+	+	-	+	
ATLAS RENOTER	+	-	+	-	+	+	

•••• best possible solution

Iimited applicability

decorative – APPLICATION

	DISPERSION RENDERS					RENDERS		
			DECOM			READY	CERTIFICATION CONTRACTOR	
Trade name:	ТМО	TM1	ATLAS DEKO M TM3	TM5	TM6	ATLAS CERMIT N-100	ATLAS CERMIT BA-M	ATLAS CERMIT WN
			MOSAIC			FOR TEMPLATES	MIN	ERAL
EPS			+			+	+	+
Mineral wool			-			-	+	+
				TYPE OF BU	ILDING			
Residential housing			••••				• • • • •	• • • • •
Public access and commercial			••••			• • • • •	••••	• • • •
Industrial			••••			••••	•	•
Farm and livestock buildings			•			••••	•	•
Infrastructure			••••			•	•••	•
Heritage buildings			-			• •	-	-
Interior application			+			+	-	+
				LOCATI	DN			
City, urban and industrial areas			••••			••••	••••	••••
Rural and agricultural areas			••••			••••	••	••••
Wetlands, areas near water reservoirs			••			•••	•••	••••
Forest areas	• •				• • •	••••	••••	
			USE WI	TH THERMAL IN	SULATION SYSTEM	1		
ATLAS/AVAL ETICS	+			+	+	+		
ATLAS ETICS PLUS	-				-	-	-	
ATLAS ROKER G			-			-	-	-
ATLAS/AVAL ROKER			-			-	+	+
ATLAS RENOTER			-			-	+	+

ATLAS SILICONE RENDER

premium product

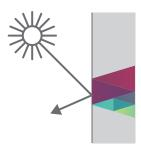




STAIN RESISTANCE AND SELF-CLEANING EFFECT

Efficient protection against dirt

- high water repellency
- very low absorbency
- structural tightness



INTENSIVE AND DURABLE COLOURS

400 SAH + 80 intense colours

extreme resistance to UV radiation

perfect coverage owing to the high content of titanium white
 colour fastness owing to the content of pigments with high resistance to UV radiation.

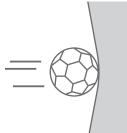


HIGH ELASTICITY

 $HBW > 15^{**} HBW > 5^{***}$

- no cracks in the façade even with a low lightness coefficient HBW* (~5%)
- possibility of using dark, intensive colours on large surfaces

* HBW – lightness coefficient (p. 83)
 ** HBW > 15 with HOTER U2 (HOTER U2B) + ATLAS Silicone Render
 *** HBW > 5 with STOPTER K100 + ATLAS Silicone Render



ATLAS SILICONE RENDER

BAS	SE COAT	SUBSTRATE	HAIL IMPACT	
mesh	adhesive mortar	SUBSTRATE		
ATLAS 150	ATLAS HOTER U2	ATLAS SILKON ANX	6 m/s	
ATLAS 150	ATI AS STOPTER K-100		5 m/s	
ATLAS 150 + 340	AILAS STOPTER K-TOU	-	> 30 m/s *	

RESISTANCE TO MECHANICAL IMPACTS

No cracking, high elasticity

 resilience / resistance to hard body impacts min. 140 J
 resistance to hail hailstorm - impact of hailstone of diameter 5 cm with speed over 100 km/h

BAS	E COAT		RESILIENCE**	
mesh	adhesive mortar	SUBSTRATE		
ATLAS 150	ATLAS HOTER U2	ATLAS SILKON ANX	20 J	
ATLAS 150			20 J	
2 x ATLAS 150	ATLAS STOPTER K-100	-	30 J	
ATLAS 150 + 340			140 J	


* the value given is the capacity limit of the measuring device ** impact of a hard body



HEALTH AND SAFETY

Resistance to biological growth

efficient biocidal protection
 high concentration of hydrophobic agents
 low absorption rate



ATLAS DECORATIVE RENDERS

elegance and effectiveness



HIGHLIGHTING OF MODERN BUILDING DESIGNS AND ARCHITECTURAL ELEMENTS

- protection against facade deterioration through environmental factors and day-to-day use
- primarily intended for exterior use, but can be used for interior

ATLAS CERMIT BA-M

Concrete effect



ATLAS DEKO M Stone effect TM5



Sandstone effect TM6

Mosaic TMO, TM1, TM3



ATLAS CERMIT WN

Timber effect





ATLAS CERMIT N-100

Brick effect



ATLAS METALLIC VARNISH

Metal effect



FAÇADE PAINTS



PRODUCT	ATLAS SALTA N Plus	ATLAS SALTA N	ATLAS SALTA	ATLAS SALTA S	ATLAS SALTA E	ATLAS BEJCA	ATLAS METALLIC VARNISH
Type of paint		SILICONE PAINT	1	SILICATE PAINT	ACRYLIC PAINT	STAIN	METALLIC VARNISH
Reference document	PN-EN 1062-1:2005		AT-15-2930/2016 AT-15 -15-8477/2016, ITB-KC		AT-15-9090/2016 AT-15-8477/2016	AT-15-9090/2016 AT-15-2930/2016	PN-EN 1062-1:2005
Packaging size			10			1 ; 4	4 kg
Colour range	400	400	400	352	400	10	4
		AI	PPLICATION PROPERTIE	S			
Primer	not rec	uired, dilute the paint c	on highly absorbent sub	ostrates	not required, use ATLAS UNI-GRUNT on highly absorbent substrates	not re	quired
Density (kg/dm³)	1.44	1.44	1.42	1.5	1.53	1.02	1.6
Application temperature (°C)	5 – 30	5 – 30	5 – 30	5 – 25	5 – 30	10 – 30	5 – 30
Drying time (h)	2	2-6	2-6	2-3	2-4	1 – 2	0.5
Application of the next layer (h)	3	6	6	6	6	6	
Application on fresh mineral render after minimum	5 days	5 days	5 days	2 days	28 days	3 days	2 days
Coverage from 1 litre (single application) (m ²)	4-6.6	4 - 6.6	4 - 8	4.5 - 6	4 - 8	4 - 5	4 - 5
		Т	ECHNICAL PROPERTIES	3			
Gloss G	G3 – matt	G3 – matt	G3 – matt	G3 – matt	G3 – matt	not applicable	G2 (semi-gloss)
Coating thickness E (µm)	100 < E3 < 200	100 < E3 < 200	100 < E3 < 200	100 < E3 <200	100 < E3 < 200	not applicable	not applicable
Aggregate size (µm)	S1 - fine < 100	S1 - fine < 100	S1 - fine < 100	S1 - fine < 100	S1 - fine < 100	not applicable	not applicable
Water vapour permeability V (g/m²/24 h)		medium 15 < V_2 < 150		high V ₁ > 150	medium $15 < V_2 < 150$	medium 15 < V_2 < 150	
Water permeability W (kg/m ² h ^{0,5})		low W ₃ < 0,1		medium $0,1 < W_2 < 0,5$	low W ₃ < 0,1	low W ₃ < 0,1	
S _d (m) for E		0.14 - 1.4		< 0.14	0.14 - 1.4	0.14 - 1.4	0.14-1.4
Opacity (white paint)	Class 1 /	yield 8 m ²		Class 2 / yield 8 m ²		not applicable	
рН	8	8	8	11 – 12	8	8	7.5
Bonding grade	1	1	1	1	1	1	1
Evaluation of degree of blistering, cracking and flaking		<u> </u>	no bl	istering, cracking and f	alking	<u> </u>	J
			TYPE OF SUBSTRATE				
Mineral substrates: concrete, traditional plaster	+	+	+	+	+	+	+
Thin-coat mineral render	+	+	+	+	+	+	+
Thin-coat acrylic render	+	+	+		+		+
Thin-coat silicone render	+	+	+		+		+
Thin-coat silicone-silicate render	+	+	+	+			+
Thin-coat silicate render	+	+	+	+			+
		USE WITH	THERMAL INSULATION	SYSTEMS		·	·
ATLAS ETICS		+	+	+	+	+	
ATLAS ETICS PLUS		+	+	+			
ATLAS ROKER G		+	+	+		+	
ATLAS ROKER							
ATLAS RENOTER					+		

ATLAS SALTA N PLUS

premium silicone paint

SALTA N IS MORE THAN A SILICONE PAINT. SPECIAL COMPOSITION OF BINDERS, SILICONE RESINS AND FILLERS GUARANTEES FULFIL-MENT OF THE HIGHEST EXPECTATIONS OF CONTRACTOR AND THE FINAL USER

Painting coat made with ATLAS Salta N PLUS has an extremely low absorbency, is highly hydrophobic, vapour-permeable and very elastic. Salta N PLUS does not form a closed, tight coating, like acrylic paints, but a microporous surface with open pores. It is important to point out that water vapour diffusion occurs only in one direction – to the outside, while the painted surface has an above-average water resistance.

Innovative system of multi-functional fillers ensures vapour permeability and dirt resistance. This is essential for facades exposed to algae, lichen, fungi and mould.

ATLAS Salta N PLUS has early resistance to precipitation. In many tests it has been confirmed that just 2 hours after its application the paint becomes resistant to possible precipitation.





resistant to dirt and biological corrosion

2 hours



early resistance to precipitation

 $\frac{2}{\sqrt{2}}$

vapour-permeable



hydrophobic and waterproof



400 colours resistant to UV radiation



highly flexible

FAÇADE P	AINTS
----------	-------

application


			SALTA R = 11		Sunt Sunt
PRODUCT	ATLAS SALTA N PLUS	ATLAS SALTA N	ATLAS SALTA	ATLAS SALTA S	ATLAS SALTA E
Type of paint		SILICONE PAINT		SILICATE PAINT	ACRYLIC PAINT
I		TYPE OF INSULA	TION	1	1
EPS	+	+	+	+	+
Mineral wool	+	+	+	+	-
	,	APPLICATION	4		
Thin-coat mineral renders	• • • • •		• • • •	• • • •	• • •
Thin-coat silicate renders	•••	• • •	• •	• • • •	•
Thin-coat silicone renders			• • • •	-	• •
Thin-coat silicone-silicate renders			• • • •	-	• •
Lime and renovation plasters	• • •	• • •	••	• • • •	-
Acrylic renders			• • • •	-	
Lime-cement and cement plasters			• • • •	• • • •	• •
Concrete	••••		• • • •		• •
Rough walls (concrete, bricks, hollow blocks)	••••	• • • • •	• • • •	• • • •	• • •
Silicate paint	• • •	• • •	• •	• • • • •	•
Silicone paint	• • • • •	• • • • •	• • • •	-	• • •
Acrylic paint	• • • • •	• • • • •	• • • •	-	
Interior use	+	-	-	+	+
		TYPE OF BUILD	ING		
Residential housing	• • • • •		• • • •	• • • •	• • •
Public access and commercial	••••	• • • • •	• • • •	• • • •	• • •
Industrial facilities	• • • •	• • • • •	• • • •	• • •	• • •
Farm and livestock buildings	• • • •	• • • • •	• • • •	• • • •	• • •
Infrastructure	••••		• • • •	• • •	• • • •
Heritage buildings	• • •	• • •	• • •	• • • • •	-
		LOCATION			
City, urban and industrial areas	• • • •	• • • • •	• • • •	• • •	• • • •
Rural and agricultural areas	• • • •	• • • • •	• • • •	• • • •	• • •
Wetlands, areas near water reservoirs	••••	• • • • •	• • • •	• • • • •	• • •
Forest areas			• • •		• •

•••• best possible solution

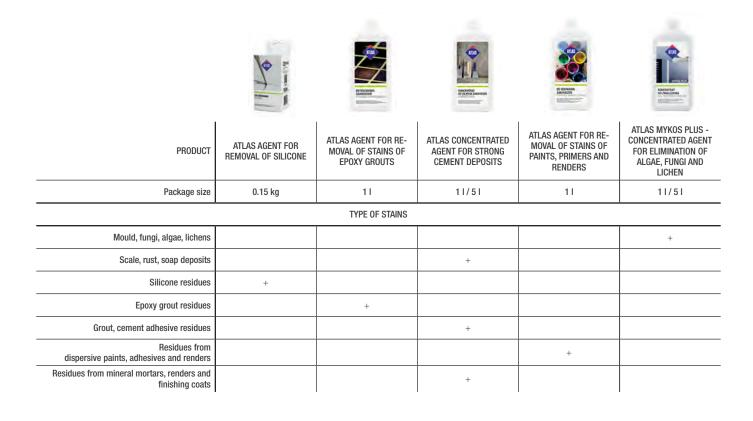
limited applicability



Cleaning agents, impregnating sealers, care agents



CLEANING AGENTS






REMOVAL OF PERSISTENT CONTAMINATIONS



residues of cement



residues of paint, primer and render



residues of epoxy grout

IMPREGNATING SEALERS











PRODUCT	ATLAS IMPREGNATING SEALER FOR GROUTS AND TILES	ATLAS IMPREGNATING SEALER FOR NATURAL STONE AND GRES	ATLAS IMPREGNATING SEALER FOR GYPSUM AND CEMENT DECORS	ATLAS IMPREGNATING SEALER FOR ARCHI- TECTURAL CONCRETE	ATLAS EFFECT OF WET STONE	ATLAS IMPREGNATING SEALER FOR SAND- STONE, BRICK AND PLASTERS
Package size	11	11	11	11	0.25	11/51
Coverage (m2 / 1 l)	15–20	15–20	15–20	approx. 5	approx. 40	5–15
		TYPE OF I	MPREGNATED SURFACE			
Cement grouts	+		+			
Ceramic tiles	+	+	+			
Glazed ceramic tiles		+	+			
Unglazed and polished porcelain tiles	+	+	+			
Glazed porcelain tiles		+	+			
Terracotta	+	+	+			
Natural stone		+			+	+
Polished natural stone		+				
Synthetic stone		+			+	
Cement tiles/elements	+		+		+	+
Brick, stone and clinker walls		+				+
Gypsum tiles/elements			+			
Terrazzo			+		+	
Concrete			+		+	+
Architectural concrete				+		
Paving stone			+		+	
Plaster			+			+




EFFECTIVE IMPREGNATION AND PROTECTION AGAINST CONTAMINATION




sandstone, bricks, plaster



natural stone, porcelain



architectural concrete



wet stone effect

MAINTENANCE AGENTS



CLEANING AND CARE



dirt and deposits on tiles




persistent dirt in joints



scale deposits, cement residues



Renovation systems



RENOVATION RENDERS AND INJECTION AGENTS

			ATLAS TR 2 9 5		IS INTERNET
PRODUCT	ATLAS TRO	ATLAS TRP	ATLAS TR	ATLAS TSG	ATLAS TS
Function of the mortar	scratch coat	base coat plaster	renovation plaster	renovation filler	renovation filler
Reference document			PN-EN 998-1:2016-12		
Type of mortar*	R	R	R	OC	OC
		TECHNICAL	. DATA		
Mixing ratio (water/dry mix) (l/kg)	5.5/25	4.00-4.50 / 25	4.00-4.50 / 25	7.0-8.0 / 25	7.0-8.0 / 25
Coat thickness (mm)	≤ 5 mm	5-25	10-25	1-10	1-10
Pot life (h)	4	2	2	2	2
Coverage (kg/m²)	5	12 /1 cm thickness	12 / 1 cm thickness	15 / 1 cm thickness	15 / 1 cm thickness
Colour	grey	grey	white, grey	grey	white
		APPLICATION	METHOD		
Manual	+	+	+	+	+
Mechanical	+	+	+	+	+
		AREAS OF APP	LICATION		
Interior	+	+	+	+	+
Exterior	+	+	+	+	+
		TYPE OF SUB	STRATE		
Ceramic	+	+	+	+	+
Silicate	+	+	+	+	+
Concrete	+	+	+	+	+

* classification of plastering mortars acc. to standard - see p. 81





Product	ATLAS KS	ATLAS KI
	2 in 1 liquid for sealing injection	silane cream for injection
Density (g/cm ³)	1.2	0.9
Gravitational injection	+	+
Pressure injection	+	
Substrate reinforcement	+	
Consumption	Injection: 15 kg/m ² of the horizontal wall cross-section Substrate reinforcement: 0,3kg/m ²	per 1 m wall wall thickness 30 cm; drillhole diameter Ø 12 mm – approx. 300 ml wall thickness 45 cm; drillhole diameter Ø 12 mm – approx. 450 ml wall thickness 60 cm; drillhole diameter Ø 12 mm – approx. 600 ml

RENOVATION PLASTERS

Renovation plasters - this is the common expression for the group of products used for renovation of damp and salt damp walls. Laver arrangement in a system depends on concentration and type of salt – determination of its type is a crucial step of wall examination. The typical examination includes tests for presence of chloride, sulphate and nitrous ions.

PLASTER RENOVATION SYSTEM ACCUMULATES SALT IN ITS STRUCTURE, PREVENTS FROM FORMING EFFLORESCENCE, ACCELERATES WALL DRYING.

Mortars included in a plaster restoration system:

• scratch coat (ATLAS TRO) - contact coat, improves adhesion of the following layers. Requires application in an openwork laver < 50% and 5 mm thickness.

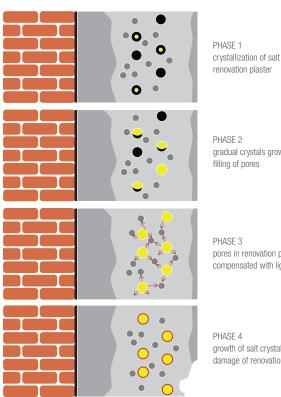
• renovation base coat plaster (ATLAS TRP) - hydrophilic intermediate layer, for use on walls with high salt dampness and large irregularities.

• renovation plaster (ATLAS TR) – hydrophobic renovation plaster containing lightweight fillers which are partially compensating deformations arisen as a result of crystalizing of salts in the structure of plaster.

The system is supplemented with renovation finishing coats:

- ATLAS TS fine-aggregate renovation finishing coat
- ATLAS TSG coarse-aggregate renovation finishing coat

Wall can be coated with paint of very high diffusion or low absorptivity: silicone paint ATLAS SALTA N or silicate paint ATLAS SALTA S.



PLASTER RESTORATION SYSTEM

WALL

crystallization of salt in pores of

gradual crystals growth

pores in renovation plaster are filled, tension is compensated with lightweight fillers

growth of salt crystals, rise of tension damage of renovation plaster

PERFORMANCE OF PLASTER RENOVATION SYSTEM

INJECTION AGENTS

SECONDARY STRUCTURAL SEALING is installed when the building originally did not have vertical damp proofing course or original one is not effective. Secondary damp proofing is designed for blocking of capillary water transport which result in stopping of further corrosion process and allows for drying of damp walls.

Performance of secondary sealing is based on two mechanisms, which limit capillary action: crystallization and hydrophobization.

Crystallizing agents settle in pores and capillaries. As a result of chemical reactions occurring there insoluble and partially soluble compounds are formed which cause closure or decrease of cross-section of capillaries.

Hydrophobizing agents affect the walls of capillaries by changing their contact angle, which leads to the formation of a water repellent coat inside of the capillary which stops the water action.

Bifunctional agents: crystallizing and hydrophobizing combine these two mechanisms which makes them more versatile.

ATLAS KS is bifunctional, reactive and deeply penetrating injection liquid which forms durable structural protection against capillary action. Allows for gravitational and pressurized injection in walls made of brick, concrete and natural stone. In walls with < 10% humidity (slightly and moderately damp) it is possible to use gravitational and pressurized injection, with < 20 % humidity (highly damp) it is recommended to use gravitational injection method only. When the wall has greater humidity, injection should be preceded by initial wall drying (e.g. with microwaves).

ATLAS KI is an injection cream based on silanes which is designed for forming of horizontal membrane in existing wall by chemical injection. Owing to the high content of active substance (approx. 80%) may be used in walls with humidity up to 95%. Application of the product is easy and does not require special equipment.

Any injection work should be preceded by wall examination.

ATLAS RENOVATION SYSTEM INCLUDES 5 PRODUCT GROUPS WHICH MIGHT BE SELECTED AND MERGED INTO SYSTEM DEPENDING ON INDIVIDUAL NEEDS

DAMP-PROOFING	PLASTER RENOVATION SYSTEM	WALL RENOVATION SYSTEM	REPAIR AND RENOVATION OF PLASTERING COATS	MOULDING MORTARS
ATLAS Woder S – watertight cement mortar	ATLAS TRO – renovation scratch coat	ATLAS KS – bifunctional injection liquid	ATLAS MYKOS PLUS concentrated agent for elimination of algae, fungi and lichen	ATLAS ZMB 05 – fine-aggregate mortar for
ATLAS Woder DUO – elastic two-component damp proofing	ATLAS TRP – renovation base coat plaster	ATLAS SW – reinforcing impreg- nating sealer based on alkyl-silicone	ATLAS AGENT FOR REMOVAL OF STAINS OF PAINTS, PRIMERS AND	stucco mouldings ATLAS ZMB 25
Multi-purpose bitumen mass ATLAS	ATLAS TR – renovation plaster	resin for brick and natural stone ATLAS CG-02 – repair mortar	RENDERS ATLAS CONCENTRATED AGENT	 coarse-aggregate mortar for stucco mouldings
Bitumen membranę ATLAS SMB	ATLAS TSG – coarse-aggre- gate renovation finishing coat	for brick and natural stone ATLAS MASONRY MOR-	FOR TOUGH CEMENT DEPOSITS ATLAS TRO – scratch coat	ATLAS ZMP – lightweight mortar for drawn plasters
Izohan Izobud WM 2K – two-component thick-coat bitumen mass	ATLAS TRB – white renovation plaster	TAR FOR CLINKER – WITH TRASS – for masonry and jointing of clinker, brick and	ATLAS Plastering mix ATLAS Light machine-applied plaster	ATLAS SM-finisz – stucco finishing coat
ATLAS KI – silane injection cream ATLAS KS – bifunctional injection	ATLAS TS – fine-aggregate renovation finishing coat	natural stone ATLAS IMPREGNATING SEALER FOR NATURAL	ATLAS TSG – coarse-aggregate renovation finishing coat	ATLAS IMPREGNATING SEALER FOR GYPSUM AND CEMENT DECORS
liquid		STONE AND GRES	ATLAS Woder S – watertight cement mortar	
ATLAS TRP – filling mortar for application prior to injection		ATLAS IMPREGNATING SEALER FOR SAND-	ATLAS Rekord – white cement finishing coat	
ATLAS Monter T-5 – rapid-set		STONE, BRICK AND	ATLAS Salta N - silicone paint	
mortar for stopping of leakages		PLASTER	ATLAS Salta S – silicate paint	
ATLAS Monter T-15 – rapid-set assembly mortar			ATLAS IMPREGNATING SEALER FOR NATURAL STONE AND GRES	
ATLAS IN – filling mortar for cavities after injection			ATLAS IMPREGNATING SEALER FOR SANDSTONE, BRICK AND PLASTER	




ATLAS M-SYSTEM 3G



ATLAS M-SYSTEM 3G

Anchors for fixing plasterboards and OSB



SWITCH TO ATLAS M-SYSTEM 3G

- quick system for fixing plasterboards and OSB
- ceilings
- walls
- attics
- floors NEW!

DISTANCE BETWEEN LINING AND SUBSTRATE FROM 1 CM

- quick and easy to install
- self-adjusting anchor
- point fixing no stresses, no cracks or fissures
- light and comfortable to transport
- no anchoring material waste during the installation (in comparison to traditional stud frame technologies)



Spacing of the anchors in cm	Required quantity pcs/m²	Recommended use
40 x 40	8	ceilings
40 x 60	6	walls
40 x 80	6*	attic
62.5 x 62.6	4	floors

 * depending on the shape of the attic

ATLAS M-SYSTEM 3G INCLUDES:

- mounting plates with an integrated ball joint allowing for the adjustment of the distance from the substrate and the plane within an angle of $\pm 27^{\circ}$
- fixing screws with a thread with an external diameter of:
 - φ 6.5 mm for walls, ceilings and attics, available lengths:
 - 50 mm **NEW!**
 - 100 mm
 - 150 mm
 - 200 mm
 - 250 mm
 - **\$ 8.5 mm for floors NEW!** for fixing of floors made of OSB over existing substrate, allows for: - installation a floor on an uneven substrate with low strength
 - installation of acoustic insulation
 - installation of thermal insulation
- anchoring sleeves
- A MARKEN MARKEN STREET screws for plasterboards or OSB with a length of 25 mm or 35 mm, with corrosion protection

MOVABLE JOINT MADE OF ZAMAK (zinc aluminium alloy)

PACKAGE CONTENTS

We offer two two variants of product:

- for floors
- for walls, ceilings and attics.

Each ATLAS M-SYSTEM PACKAGE contains a complete set of components. The stickers on the packages inform about the lenght of the fixing elements included in the set.





Mounting plates

21 pc.



21 pc.

anchoring sleeves





screws for plasterboards (oxidised)




fixing element

\$ 6.5 mm 21 pc.

ATLAS M-SYSTEM

Anchors for fixing plasterboards and OSB



SMOOTH ADJUSTMENT OF DISTANCE AND INCLINATION ANGLE EASY LEVELLING OF UNEVEN SUBSTRATES FOR INSTALLATION OF RAISED FLOORS ON SCREEDS, JOISTS AND CEILING BEAMS IDEAL FOR CASING SHAFTS, ATTICS ETC









Additional information



ADDITIONAL INFORMATION

Classification of building products according. to standards

CLASSIFICATION OF ADHESIVES ACC. TO THE STANDARD PN-EN 12004:2017-03

According to the standard adhesive mortars are divided into:

- c cement-based adhesives
- D dispersive adhesives
- **R** reactive resin-based adhesives

Adhesive type depends on the type of binder and the method of bonding. Cement-based adhesives (C) use cement as binder and bond by hydration. Dispersive adhesives (D) use organic resins as binder and bond by drying. Reactive resin-based adhesives (R), on the other hand, are two-component adhesives and bond as a result of a chemical reaction between the components of the adhesive mortar.

Each of three types of adhesives can be available in different classes. Standard lists the following classes of adhesives:

- Standard setting adhesive bonding after 28 days ≥ 0.5 N / mm²
- 2 Adhesives of improved parameters; bonding after 28 days ≥ 1.0 N / mm²
- F Rapid set adhesives; bonding after 6 hours ≥ 0.5 N / mm²
- Adhesives of reduced slip;
 slip not exceeding 0.5 mm
- E Adhesives of extended open time; bonding after 28 days > 0.5 N / mm²,
- **S1** Deformable adhesives
- **S2** Highly deformable adhesives

Deformability of an adhesive is a feature which determines the ability of transfer of shear tensions at joints between adhesive and substrate. Such tensions can occur, for example, between adhesive and elastic substrate, which is the case when fixing ceramic tiles on OSB boards or on substrates which change temperature due to external factors (e.g. terraces, balconies or floors with heating systems). In these cases one should apply deformable adhesives marked with S1 or S2 symbol.

Example of adhesive labelling - ATLAS PLUS EXPRESS - (C2 FTE S1)

- C2 cement adhesive of improved parameters, bonding ≥ 1.0 N/mm2
- F fast setting
- T of reduced slip
- E of extended open time
- S1 deformable

CLASSIFICATION OF GROUTS ACC. TO PN-EN 13888: 2010

Grouts are divided into three types:

CG1 cement grout of standard setting

CG 2 WA cement grout of enhanced parameters, reduced water absorption and improved resistance to abrasion

RG grout based on reactive resins

Example of grout labelling -

ATLAS TIGHT GROUT - (CG2 WA)

CG 2 cement grout of enhanced parameters

- W of reduced water absorption
- A of improved resistance to abrasion

CLASSIFICATION OF INTERIOR SCREEDS ACC. TO PN-EN 13813:2003

Interior screeds are divided according to the type of binder used in their production:

- CT cement based screeds
- CA anhydrite based screeds (calcium sulfate)
- MA magnesium screeds
- **AS** asphalt screeds
- SR screeds made of synthetic resins

Each of the screeds listed above can be characterized by the following properties:

- C compressive strength (N/mm²)
- F flexural strength (N/mm²)
- A resistance to abrasion (cm3/50 cm²)

Example of screed labelling - **ATLAS POSTAR 40 (CT-C30-F6-A22) CT** a cement screed **C30** of compressive strength \geq 30 N/mm² **F6** of flexural strength \geq 6 N/mm² **A22** of resistance to abrasion \leq 22 cm3 /50 cm²

Resistance to abrasion of ATLAS products is listed in accordance to the Böhm's method. It consists in determination of volume of material abraded from the screed surface of 50 cm². Thus, the higher level of A index, the lower resistance to abrasion of a screed is. Therefore, a screed labelled with A22 class has lower resistance to abrasion than the one labelled with A15 class.

CLASSIFICATION OF MASONRY MORTARS ACC. TO PN-EN 998-2: 2012

Masonry mortars are divided according to their use:

- G general use
- T for tight joints
- L lightweight

Mortar classes:

CLASS	M1	M2,5	M5	M10	M15	M20	MD
Compressive strength (N/ mm ²)	1	2.5	5	10	15	20	D*

 * D – IS THE COMPRESSIVE STRENGHT OF OVER 25 N/MM2, DECLARED BY THE MANUFACTURER AS A MULTIPLE OF 5.

CLASSIFICATION OF PLASTERING MORTARS ACC. TO PN-EN 998-1: 2016-12

Plastering mortars are divided according to their use:

- GP general purpose
- **LW** lightweight
- **OC** one-coat for external applications
- CR coloured
- **R** renovation
- T thermal insulation

Categories of plastering mortars:

PROPERTIES	CATEGORIES	VALUES
Range of compressive strength after 28 days of setting (curing) [N/mm ²]	CS I CS II CS III CS IV	0.4 - 2.5 1.5 - 5.0 3.5 - 7.5 ≥ 6
Water absorption due to capillary rising [kg/m ² -min ^{0.5}]	W 0 W 1 W 2	not determined $C \le 0.40$ cC ≤ 0.20
Thermal conductivity coefficient [W/m-K]	T1 T2	≤ 0.1 ≤ 0.2

TYPES OF WATERPROOFING

Light waterproofing – protects from water flowing freely from the sealed surface. Light waterproofing is applied, for sssssssssexample, in bathrooms. The water freely runs down the walls without forming pools.

Medium waterproofing – protects from water accumulating at the surface in form of pools (puddles). A good example are balcony and terrace floors, where, despite a gradient, water stays for a longer time in form of puddles, for example as a result of melting snow. Waterproofing of this type should be applied also inside buildings, e.g. on bathroom floors with linear water drains.

Strong waterproofing – protects against pressure-generating water. This means that water permanently acts on the sealed surface. The best examples here are swimming pools and water tanks.

DEFINITIONS

Abrasion resistance

In construction, abrasion resistance describes the loss of mass or volume under the influence of an abrasive factor. The abrasion resistance is an important parameter for materials used for flooring. Manufacturers of construction materials usually define the abrasion resistance with the Böhme method. This is also the method used by ATLAS. For floors, the loss of volume is measured in cm³ per surface of 50 cm². The abrasion resistance of screeds is indicated with the letter A and the number. **Attention! The higher the number given with the symbol "A", the lower the resistance of the material against abrasion.**

Wet mass

The wet mass W_m is the quotient of the mass of water contained in a material to the mass of dry material:

$$w_{m} = \frac{m_{w} - m_{s}}{m_{s}} \cdot 100\% = \frac{m_{water}}{m_{s}} \cdot 100\%$$

when:

w_m – wet mass [%]

m_w – weight of the wet sample [kg]

 m_s – weight of the sample after drying to constant weight [kg] m_{wodv} – mass of water contained in the sample [kg]

Absorbency

Absorbency of a material depends on the size and structure of pores. In construction, absorbency is usually determined in terms of weight. It describes the amount of water a material can absorb. In practice, it means the maximum moisture content of a material. The weight-related water absorption determines the ratio of the maximum mass of the water absorbed by a material to the weight of the material in its dry state and is given in percentages. Consequently, an absorbency of 15% means that the material in its wet state is 15% heavier than in the dry state.

Diffusion resistance coefficient µ

This parameter allows to assess the tightness of a building structure (layer) for water vapour. The essence of this phenomenon consists in the "passing" of water vapour through the building structure as a result of the pressure difference on both sides of the building structure. It can be defined as a number indicating how many times in specific thermal conditions the diffusion resistance (resistance to water vapour) of a material layer is greater than the diffusion resistance of an air layer of the same thickness. The μ -factor is a dimensionless quantity, its knowledge alone does not say anything about the water vapour permeability of a building structure. It is therefore important to set it in relation to the thickness of the building structure and to establish the water vapour diffusion equivalent air layer thickness S_a.

Water vapour diffusion equivalent air layer

thickness S_d

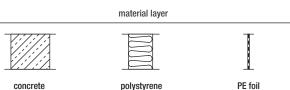
The parameter $\rm S_{d}$ defines the thickness of a stationary air layer characterised by the same diffusion resistance as a layer of the given material with the thickness d.

$S_d = \mu \cdot d$

when:

- S_d water vapour diffusion equivalent air layer thickness [m]
- μ diffusion resistance coefficient of the material
- d thickness of the building structure [m]

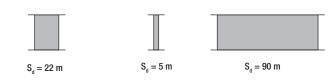
material	Coefficient "µ"	Thickness d [m]	Water vapour diffusion equivalent air layer thickness S _d
air	1.0	1.0	1.0
mineral wool	1.3	0.2	0.26
gypsum	10	0.015	0.15
solid ceramic brick	10	0.5	5
polystyrene	50	0.2	10
concrete	110	0.2	22
plywood	150	0.012	1.8
acrylic render	150	0.003	0.45
bitumimous sheeting	from 6000	0.004	24
PE foil	from 22000	0.001	22



 $d=20\ cm\ \mu=110$

 $d = 10 \text{ cm } \mu = 50$ $d = 1 \text{ mm } \mu = 90.000$

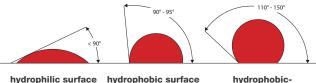
water vapour diffusion equivalent air layer thickness



Wetting angle of contact

The wetting angle of contact allows to classify a given material as hydrophobic, i.e. less susceptible to wetting (contact angle > 90°) or hydrophilic, i.e. susceptible to wetting (contact angle < 90°). When a material has a wetting angle of contact of over 110° , it is called superhydrophobic.

The larger the contact angle, the stronger the surface repels water and the substances contained in it, including all kinds of dirt. Water coming into contact with such a surface (e.g. rain) runs off the material together with the contaminations on the surface (dust, pollen and other solid impurities) – the material is therefore self-cleaning.



superhydrophobic surface

Thermal conductivity coefficient "λ"

The thermal conductivity coefficient λ describes the ability of a material to conduct warmth. It is determined by measuring the amount of heat passing through 1 m² of a material with a thickness of 1 m at a temperature difference of 1K. A low value of the coefficient λ characterises materials with a low thermal conductivity, which are therefore good thermal insulators. Below a list of the coefficients λ for selected building materials.

Coefficients "λ" for selected building materials

Material	Thermal conductivity coefficient λ [W/mK]
Concrete with stone aggregate	1.00
Wall of solid ceramic bricks	0.77
Wall of hollow ceramic brick with cement-lime masonry mortar	0.33
Pine timber in transverse direction	0.16
Polystyrene	0.031 - 0.045
Mineral wool	0.031 – 0.045

The values given in the table apply to medium-humid materials.

Thermal resistance

The thermal resistance R (m²K/W) depends on the thickness of a layer of material and the coefficient λ and is described with the formula:

$$R = \frac{d}{\lambda}$$

List of layer thicknesses of selected building materials, for which the thermal resistance is the same:

R = 0,25 (m²K/W)

LAYER THICKNESS OF SELECTED MATERIALS WITH THE SAME THERMAL RESISTANCE

Material	Layer thickness [cm] for a thermal resistance of $R = 0,25$
Polystyrene	1.0
Pine timber in transverse direction	4.0
Wall of hollow ceramic brick	8.0
Wall of solid bricks	19.3
Concrete with stone aggregate	25

Thermal transmittance "U"

The thermal transmittance of a building structure is described with the coefficient "U" [W/(m^2 K)], which defines the amount of heat passing through 1 m^2 of the structure. In physical terms, the coefficient "U" is the inverse of the thermal resistance "R" of a structure:



A low U-value means that little heat passes through building structure, e.g. the exterior wall of a building. Therefore, the lower the U-value, the better the thermal insulation of the building structure. As the thermal insulation of walls is key to energy efficiency, it is not surprising that the U-value and, in fact, its limit value are prescribed by the technical conditions to which buildings and their location should conform. Currently, the limit value Uc_{max} for the exterior walls of a residential building must not be greater than 0.23 [W/(m²K)].

HBW – (from the German term *Hellbezugswert*) **lightness coefficient (in %)**

HBW = 100 means that the entire amount of scattered light is reflected by a surface. The lower the HBW, the more energy is accumulated in the given material, meaning that surface is exposed to greater thermal stresses and therefore more suscetible to cracking.

Intense, especially dark colouors, absorb more light than light colours.

According to the recommendations of the Polish Building Research Institute ITB, colours with an HBW < 20 can be applied on maximum $10\%^*$ of a façade surface.

*Atlas Silicone Render can be used for the entire surface of a façade, owing to its special composition and the combination with a suitable adhesive mortar in the reinforcement layer.

DEFINITIONS

UNITS OF MEASUREMENT USED IN CONSTRUCTION

Impact resistance

The impact resistance is a material's resistance to impact. This value is important for thermal insulation systems, as they are directly exposed to external mechanical influences during their operation. The higher the impact strength, the better the protection against incidental damage (e.g. vandalism), but also the protection of areas permanently exposed to damage.

Definitions of application categories.

APPLICATION CATEGORY	DESCRIPTION	
I	Areas directly accessible from the ground and exposed to possible impacts from hard bodies but not subject to abnormally severe strain	
ll	Areas exposed to possible impacts caused by thrown or kicked objects but, owing to their public location and height, with a limited degree of exposure, or at lower levels where access is easier, up to places requiring permanent protection	
III	Areas unlikely to be damaged by a simple impact (man) or a thrown or kicked object	

The purpose of steel ball impact and dynamic puncture tests (Perfotest) is to simulate the effect of heavy objects with a permanent shape (non-deforming) or sharp edges accidentally hitting a thermal insulation system. Based on the results, the system must be assigned to one of the following three categories I, II or III:

	CATEGORY III	CATEGORY II	CATEGORY I
Impact with an energy of 10 J		no fracture**	no damage*
Impact with an energy of 3 J	no fracture**	no cracks	no damage*
Perfotest	no puncture*** with a punch of 20 mm	no puncture*** with a punch of 12 mm	no puncture*** with a punch of 6 mm

* Surface damage without cracks is defined as: "no damage".

**The test result is assessed as: "fracture occurs", if circular cracks are visible which pass through the render layers to the insulation.

***The test result is assessed as: "puncture occurs", if the render is damaged to a level below the reinforcement layer in at least three of the five test sites.

The values given in the table are taken from ETAG 004 (guidelines for technical approval)

For systems with higher technical parameters, maximum impact loads are determined, to which they can be subjected without any changes in properties, including their appearance. For example, for the system ATLAS ETICS PLUS the maximum impact load is 140 J (when reinforced with the meshes 150 + 340 and with the dispersion adhesive ATLAS STOPTER K100). The current system of measurements is the SI system – the International System of Units of Measurement approved in 1960 by the General Conference on Weights and Measures. The SI units are divided into basic and derived units. The table below presents basic SI units as well as selected derived units used in technology, in particular in construction.

Basic and selected derived SI units

_

	BASIC UNITS	
VALUE	NAME	SYMBOL
Length	metre	m
Weight	kilogramme	kg
Time	second	S
Temperature	Kelvin	К
	DERIVED UNITS	
VALUE	NAME	SYMBOL
Force	Newton	Ν
Pressure	Pascal	Pa (N/m ²)

Regardless of the official measuring system, there is still a generic system describing primarily stresses, where the unit of stress is a kilogram per unit area expressed in centimetres or in metres. Below are the conversion factors from the SI system to the "generic" system.

CONVERSION OF LOAD AND STRESS UNITS

10 N \approx 1 kG 1 MPa = 1 N/mm² 1 MPa \approx 10 kG/cm²

EXAMPLE:

the compressive strength of the screed ATLAS Postar 40 is: $30 \text{ N/mm}^2 = 30 \text{ MPa} \approx 300 \text{ kG/cm}^2$

CONVERSION OF THE UNIT OF PRESSURE

1 MPa = 100 000 mm water column = 100 m water column

EXAMPLE:

the resistance to pressurised water of ATLAS Woder Duo is: 0.7 MPa = 70 m water column



TAKE YOUR JOB TO THE NEXT LEVEL

UNDER PARQUET, FLOORING, CLADDING






WALK ON AFTER 4 H TILLING AFTER 24 H PARQUET/CARPET AFTER 7 DAYS



3-30 MM



NOTES



CONTACT

ATLAS EXPORT DEPARTMENT

export@atlas.com.pl Phone +48 42 631 88 17 www.atlas.com.pl/en

Barbara Kończewska

FOREIGN SALES MANAGER bkonczewska@atlas.com.pl Mob. +48 667 771 730

Karolina Janeczko

FOREIGN SALES MANAGER kjaneczko@atlas.com.pl Mob. +48 601 979 810

Adrian Jaworski

FOREIGN SALES MANAGER ajaworki@atlas.com.pl Mob. +48 782 470 115



EVERYTHING YOU NEED AT ONE PLACE.

Innovative products

Ongoing marketing support

Professional advice and technical support

Comprehensive offer of building materials

Complex solutions: for EWI, terraces, balconies, bathrooms, etc.

J

